

Radiography Program

Northcentral Technical College

Center for Health Sciences

1000 West Campus Drive

Wausau, WI 54401

715-675-3331

www.ntc.edu

Categories for Content Page

Introduction

Signature Pages

Program Information

Clinical Information

Attachments

Table of Contents

Table of Contents	3
Radiography Program - Student Handbook Acknowledgment	6
Simulation Confidentiality Agreement	7
Introduction to NTC Radiography Program	8
Welcome	8
Vision Statement	8
NTC Mission Statement	8
Radiography Mission Statement	8
Program Accreditation	8
Program Philosophy	8
Program Goals	9
Goal 1: Students will demonstrate professionalism.	9
Goal 2: Students will demonstrate communication skills	9
Goal 3: Students will demonstrate critical thinking	9
Goal 4: Students will demonstrate entry level radiographer clinical competence	9
Goal 5: Graduates will be satisfied, ARRT successful and meet the needs of employers and the community	
Program Outcomes in collaboration with Wisconsin Technical College System	9
Technical Skills Attainment	9
Ethical Code - ARRT	14
Certification/Licensure	14
Academic Policies and ProceduresError! Bookmark not	defined.
Health Insurance Portability and Accountability Act of 1996 (HIPAA)	21
CurriculumError! Bookmark not	defined.
Program Requirements for Graduation	20
Transfer Credit and Credit for Prior Learning	20
Academic Policies and Procedures	20
NTC Student Policies and Procedures	20
Academic Evaluation	20
Academic Honesty and Honor Code within the Radiography Program	23
Program Grading Scale	25
Student Performance Remediation and Due Process	26
Student Due Process	26
Remediation Plans	26
Due Process Dismissal or Behavior Dismissals	26
Successful Progression	
Failure or Withdrawal of one or more Courses	
Allied Health Program Re-Admission Policy	27
Returning after Program Withdrawal or Multiple Failures	

	Student Complaints	31
	Academic (Grade) Appeal Form	31
	Discrimination and Harassment Complaints	31
CI	inical	32
	Clinical Affiliations	32
	Clinical Orientation	33
	Clinical Obligations	33
	Student Assignments	33
	Site placement	33
	Schedule Changes	34
	Breaks and Lunches	38
	Clinical Attendance	34
	Student Clinical Responsibilities	34
	Clinical Behaviors	36
	Personal Appearance	36
	Cell Phone, Personal Digital Assistants (PDA) & Web Social Networking	37
	Clinical Course Evaluation	39
	Clinical Education Competency Evaluation Guidelines	40
	MRI Safety in Clinical	38
	Student Supervision	38
	Clinical Procedures - Section	39
Fι	nctional Abilities and Attributes	10
St	udent Employment	47
St	udent E-mail	47
Αd	lvising and NTC Student Resources	47
ln	terprofessional Collaborative Simulation Day	48
St	udent Complaints	50
Αd	cademic (Grade) Appeal Form	25
Di	scrimination and Harassment Complaints	49
Н	ealth Learning Resource Lab	47
Sc	holarships and the NTC Foundation	47
St	udent Clubs and Professional Organizations	48
St	udent Governing Association	48
St	udent Services and College Policies	48
	Counseling Services	48
	Campus Closings due to Weather	49
	Transportation and Parking	49
	Title IX: Pregnant and Parenting Students	49
	Drug and Alcohol-Free Workplace Policies for Clinical Sites	49

Student Health and Safety Policies	50
NTC Health Program Requirements	50
CastleBranch	Error! Bookmark not defined.
Wisconsin Caregiver Law - Background Information Disclosure (BID)	52
Student/Patient Health Considerations	Error! Bookmark not defined.
Infection Control	53
Universal Body Substance Precautions	54
Health Division Latex Allergy/Sensitivity Policy	54
Radiation Safety Monitoring	55
Pregnancy and Radiation Protection	57
Declaration of Pregnancy	58
Guideline for Title IX: Pregnant and Parenting Students	60
Mandatory Student Accident Insurance (Pan American Life Insurance Group)	61
Aspirus Wausau Family Medicine Clinic	61
Student Liability Insurance	55
The Evaluation Process	40
Radiography Lab	Error! Bookmark not defined.
Procedures and Guidelines	21
Radiography Technical Skills Attainment Summative Assessment	12



Radiography Program - Student Handbook Acknowledgment

By signing below, I acknowledge that I have read the Student Handbook of the Northcentral Technical College Radiography Program. I accept the responsibility of understanding and complying with all the procedures and guidelines of the program and being a learner at NTC. I understand that this handbook works in conjunction with NTC student policies listed on NTC's website – www.ntc.edu. I understand the most current copy of the handbook is available on-line at NTC's website on the Radiography Program page. I understand that I have the opportunity to ask for clarification on any policies outlined in the Handbook. Changes in policies may supersede, modify or eliminate the policies summarized in this handbook. These guidelines, policies and codes of conduct described in this handbook, the NTC website and assigned clinical affiliates are expected to be followed by each student in the Radiography Program. Failure to comply with policies may result in dismissal from the Radiography Program.

Clinical Schedules

I accept that should I elect to make changes in my clinical schedule, I may voluntarily exceed 40 hours program involvement per week.

Radiography Permission to Survey Employers

NTC surveys graduates' employers to gather information to fulfill program accreditation requirements, improve programs & services, and better meet employer needs. The survey focuses on employer satisfaction in regards to graduates' technical work proficiencies & interpersonal skills and overall general satisfaction with NTC graduates.

Survey data is summarized and no identifying information will be shared that could associate an employer to a specific graduate. Personal information and the responses of the employer are kept confidential.

By completing the Student Handbook Verification Signature page, I grant permission for representatives of Northcentral Technical College and my program, to contact and survey my current and future employers for the purpose of gathering information concerning employer satisfaction.

Clinical Experience Declaration

By signing below, I acknowledge that as a student at Northcentral Technical College in the Radiography Program, I voluntarily agree to participate in on and off campus clinical experiences for the completion of the Radiography program. I agree to exercise reasonable care at all times with respect to my own safety and the safety of others. I agree to abide by all rules, policies, and procedures set forth in any affiliated partner directives, any NTC directives, the Radiography Student Handbook, NTC student policies and guidelines, including its Code of Conduct, as well as any participation, activity, safety and other instructions that NTC may provide to me. I agree to comply with all directives regarding social distancing, using personal protective equipment, screening protocols, and adhering to strict disinfection techniques as well as frequent hand sanitization. I also agree to any quarantine or isolation requests that may be in place due to travel or exposure. If I should become ill with COVID-19, I will not hold Northcentral Technical College responsible.

Name – Printed	Signature	Date

Simulation Confidentiality Agreement

Simulation activities at Northcentral Technical College (NTC) include simulated clinical scenarios, simulated task training, standardized patient scenarios/cases, debriefings, and/or discussions.

All simulation activities at NTC are considered confidential, whether electronic, written, verbal, observed or overheard, and may not be disclosed or discussed outside of the simulation environment.

Any participants (e.g., students, learners, educators, instructors, faculty, staff or observers) in simulation activities at NTC are expected to maintain confidentiality. Any sharing, posting to social media, discussion, recording, reproducing, revealing or disclosure of simulation activity or performance is unethical and a violation of the code of conduct. Engaging in these and/or other similar behaviors may be cause for disciplinary action by the college.

Participants are obligated to report any violations of confidentiality to faculty at NTC and/or the Health Simulation Center Manager. Your signature below acknowledges that you have read, consent to, and fully understand the implications of this agreement, and agree to maintain the strictest confidentiality about simulation activities in which you participate and/or observe. Furthermore, you understand a violation of confidentiality is strictly prohibited and serious consequences will occur if you violate the agreement.

Print Name:	Date:	
Signature:		

Introduction to NTC Radiography Program

Welcome

Your faculty and staff at Northcentral Technical College Radiography Program would like to welcome you to the start of your rewarding career as a Radiographer. Our Associate Degree Radiography Program is designed to help you become a healthcare professional that provides quality care for our community, district, and state. The courses provide a basis for the knowledge and skills required by the entry-level radiographer designed to prepare you to be successful on your credentialing examination and to provide the highest level of quality patient care. Our performance-based instruction supports the learner with web enhanced classes, a state-of-the-art radiographic learning lab, clinical learning experiences and a host of support services provided by the college. We look forward to being a part of your learning journey.

The Radiography program was established at Northcentral Technical College in August 1972. Previously, the radiography program was a hospital-based program housed at Saint Mary's Hospital on Wausau's eastside. The first class at NTC graduated in May of 1974. The program is authorized to admit approximately 20 students per year.

Vision Statement

Building futures as your college of choice, one learner, one employer, and one community at a time.

NTC Mission Statement

Northcentral Technical College provides high-quality, learner and employer focused, educational pathways committed to enriching lives and strengthening the economy.

Radiography Mission Statement

The Northcentral Technical College Radiography program provides a comprehensive foundation for competent, customer focused radiography professionals for our community with pathways for advanced imaging.

Program Accreditation

The NTC Radiography Program is accredited by the Joint Review Committee on Education in Radiologic Technology (JRCERT). This committee is responsible for overseeing adherence to the Standards of an Approved Radiography program. (See JRCERT standards document via online at www.jrcert.org). The standards and program self-study completed for the most recent JRCERT site visit may be requested and reviewed at any time. See program faculty for documents.

JRCERT responds to allegations of radiography programs being in non-compliance with the current accreditation standards. Students can submit formal complaints following their procedure located at on their website under the "Students" tab. www.jrcert.org

Program Philosophy

Diagnostic radiography is among the most rapidly evolving technologies in an expanding health care system. The use of x-rays to produce images for the medical diagnosis of health problems requires a thorough understanding of anatomy and the biological effects of radiation exposure. Having the ability to utilize equipment, computer systems, and to select techniques by which such exposures can be minimized and exemplary images can be produced. In achieving the above, it is our aim to prepare the student to meet the community need for radiographers and to be prepared to sit for the American Registry of Radiologic Technologists.

We believe that the primary function of the Radiography Program is to produce qualified radiographers, capable of applying scientific and humanitarian knowledge, and able to use good judgment and acquired skills to provide excellence in patient care, while performing diagnostic procedures and assisting the physician and/or radiologist in specialized diagnostic and therapeutic procedures.

The educational process is designed as a sequence of instructional and evaluation experiences based on objectives, outcomes and goals to measure the competency of the learner. Each person is viewed holistically, with emphasis placed on the inherent dignity and worth of the person in the classroom and clinical setting.

The radiography faculty, Radiography Assessment Committee and the Radiography Advisory Committee are responsible for ongoing program and curriculum evaluation, assessment of strengths and areas of improvement, as well as remaining in touch with the current state of the art.

Program Goals

- Goal 1: Students will demonstrate professionalism.
 - Students will demonstrate professional behavior.
 - Students will understand professional ethics.
- Goal 2: Students will demonstrate communication skills.
 - Students will demonstrate effective interpersonal communication skills.
 - Students will demonstrate effective patient communication skills.
- Goal 3: Students will demonstrate critical thinking.
 - Students will adapt to changing exam conditions
 - Students will critique images for quality.
- Goal 4: Students will demonstrate entry level radiographer clinical competence.
 - Students will perform routine positioning skills.
 - Students will demonstrate quality patient care.
 - Students will demonstrate radiation protection skills.
- Goal 5: Graduates will be satisfied, ARRT successful and meet the needs of employers and the community.
 - Radiography students will complete the program at an acceptable rate.
 - Graduates will pass the ARRT exam.
 - Graduates will obtain related employment.
 - Graduates will indicate satisfaction with the program.
 - Graduates will satisfy employers with their performance.

Program Outcomes in collaboration with Wisconsin Technical College System Graduates will be able to:

- iraduates will be able to.
 - Carry out the production and evaluation of radiographic images
 - Practice radiation safety principles
 - Provide quality patient care
 - Model professional and ethical behavior consistent with the A.R.R.T. Code of Ethics
 - Apply critical thinking and problem-solving skills in the practice of diagnostic radiography

Technical Skills Attainment

The Radiography Technical Skills Attainment (TSA) is a Wisconsin Technical College summative assessment that is completed during the final semester of the Radiography Program. The TSA program objectively measures a student's attainment of industry recognized skills in application and critical thinking. Each student that has successfully completed each of the radiography courses and the clinical assignments will have demonstrated the skills and concepts necessary to become a successful Radiographer in the workplace. The TSA document verifies graduate attainment at meeting program outcomes. - See TSA Checklist in Attachments.

Technical Standards and Attributes

The following is a list of technical skills and abilities necessary to practice as a radiographer. If you feel lacking in any of these areas and require outside assistance in order to succeed, contact the Center for Students with Disabilities to receive assistance.

Gross Motor Skills:	Move within confined spaces
GIOSS WIOLUI SKIIIS.	Maintain balance in multiple positions
	Reach above shoulders (e.g., IV poles, x-ray tubes)
	Reach below waist (e.g., plug electrical appliance into wall outlet)
	Reach out front
Fine Motor Skills:	Pick up objects with hands
THE MOLOI SKIIIS.	Grasp small objects with hands (e.g., IV tubing, pencil)
	Write with pen or pencil
	Key/type (e.g., use a computer)
	 Pinch/pick or otherwise work with fingers (e.g., manipulate a syringe)
	Twist (e.g., turn objects/knobs using hands) Twist (e.g., turn objects/knobs using hands)
Physical Endurance:	Stand (e.g., at client side during surgical or radiographic procedures)
Physical Endurance.	 Sustain repetitive movements (e.g., CPR)
	Maintain physical tolerance (e.g., work on your feet a minimum of 8 hours)
Dhysical Ctronathy	Push and pull 50 pounds (e.g., position client, move equipment)
Physical Strength:	Support 50 pounds of weight (e.g., ambulate client)
	 Lift 50 pounds (e.g., pick up a child, transfer a client, bend to lift an infant or child)
	Carry equipment/supplies
	Squeeze with hands (e.g., operate fire extinguisher)
Mobility:	Twist, bend, stoop and squat
•	Move quickly (e.g., response to an emergency)
	Climb stairs
	Walk
Hearing:	Hear normal speaking-level sounds (e.g., person-to-person report)
· ·	Hear faint voices
	Hear faint body sounds (e.g., blood pressure sounds, assess placement of tubes)
	Hear in situations when not able to see lips (e.g., when masks are used)
	Hear auditory alarms (e.g., monitors, fire alarms, call bells)
Visual:	See objects up to 20 inches away (e.g., information on computer screen, skin
visuai.	conditions)
	See objects up to 20 feet away (e.g., client in room)
	Use depth perception
	Use peripheral vision
	 Distinguish color and color intensity (e.g., color codes on supplies, flushed
	skin/paleness)
Smell:	Detect odors (e.g., foul drainage, alcohol breath, smoke, gasses, or noxious smells)
Reading:	Read and understand written documents and digital displays (e.g., charts, graphs)
Tactile:	Feel vibrations (e.g., palpate pulses)
	Detect temperature (e.g., skin, solutions)
	 Feel differences in surface characteristics (e.g., skin turgor, rashes)
	Feel differences in sizes, shapes (e.g., palpate vein, identify body landmarks)
	Detect environmental temperature

Environment:	Tolerate exposure to allergens (e.g., latex gloves, chemical substances)
	Tolerate strong soaps and odors
Cognitive:	Measure, calculate, reason analyze and synthesize data.
	Recall, collect, analyze, synthesize and integrate information from a variety of
	sources.
Emotional Stability:	Establish professional relationships
	Provide client with emotional support
	Adapt to changing environment/stress
	Deal with the unexpected (e.g., client condition, crisis)
	Focus attention on task
	Cope with own emotions
	Perform multiple responsibilities concurrently
	Cope with strong emotions in others (e.g., grief)
Analytical Thinking:	Transfer knowledge from one situation to another
,	Process and interpret information from multiple sources
	Analyze and interpret abstract and concrete data
	Evaluate outcomes
	Problem solves
	Prioritize tasks
	Use long-term and short-term memory
Critical Thinking:	Identify cause-effect relationships
	Plan/control activities for others
	Synthesize knowledge and skills
	Sequence information
	Make decisions independently
	Adapt decisions based on new information
Interpersonal Skills:	Establish rapport with individuals, families, and groups
·	Respect/value cultural differences in others
	Negotiate interpersonal conflict
Communication Skills:	Teach (e.g., client/family about health care)
	Influence people
	Direct/manage/delegate activities of others
	Speak and write English
	Listen/comprehend spoken/written word
	Collaborate with others (e.g., health care workers, peers)
	Manage information

Radiography Technical Skills Attainment Summative Assessment Wisconsin Technical College System

Directions

This TSA scoring guide will be used to document attainment of technical Radiography program outcomes during clinical semester six. To meet the requirements on this scoring guide, you will use the skills and concepts that have been developed throughout the program and necessary for successful Radiography employment. You also must demonstrate competence on all 15 mandatory procedures and 15 of 30 elective procedures on the ARRT Clinical Competency Requirements as an over-all requirement.

Your instructor will complete this scoring guide and give you feedback in each area.

A. Carryout the production and evaluation of radiographic images B. Apply computer skills in the radiographic clinical setting C. Practice radiation safety principles D. Provide quality patient care E. Model professional and ethical behavior consistent with the ARRT Code of Ethics F. Apply critical thinking and problem-solving skills in the practice of diagnostic radiography

Rating Scale

PASS	Meets basic standards	FAIL Does not meet basic standards	

You must achieve a rating of PASS on all criteria for each program outcome to demonstrate competence. A rating of FAIL on **any** criterion results in a FAIL score for this TSA Assessment.

Program Outcomes and Criteria					
Carryout the production and evaluation of radiographic images	PASS	FAIL			
Position patient for specified examination					
Select appropriate exposure factors and make exposure					
Evaluate final images for acceptable exposure quality, anatomical presentation, and patient identifying information					
· · · · · · · · · · · · · · · · · · ·					
COMMENTS:	PASS	FAIL			
COMMENTS:	PASS	FAIL			
Apply computer skills in the radiographic clinical setting	PASS	FAIL			

Practice radiation safety principle	S	PASS	FAIL
 Use proper collimation 			
Shield patient and others			
Wear personnel dosimeter			
Practice radiation cardinal p	rinciples: time, distance, & shielding		
OMMENTS:			<u> </u>
rovide quality patient care		PASS	FAIL
 Identify correct patient and p 	procedure to perform		
Assess patient condition and	d respond accordingly		
Obtain and document accura	ate patient history		<u> </u>
Explain exam and give clear	instructions		
	patients as appropriate		
 Communicate/interact with p 			
Provide for patient modesty OMMENTS:			
 Provide for patient modesty COMMENTS: Model professional & ethical behavior 	and comfort avior consistent with the ARRT Code of	PASS	FAIL
 Provide for patient modesty COMMENTS: Model professional & ethical behavior 		PASS	FAIL
 Provide for patient modesty COMMENTS: Model professional & ethical behalthics Maintain confidentiality 		PASS	FAIL
 Provide for patient modesty COMMENTS: Model professional & ethical behalthics Maintain confidentiality Interact professionally with home 	avior consistent with the ARRT Code of	PASS	FAIL
 Provide for patient modesty COMMENTS: Model professional & ethical behands Ethics Maintain confidentiality Interact professionally with he family 	avior consistent with the ARRT Code of	PASS	FAIL
 Provide for patient modesty COMMENTS: Model professional & ethical behands Ethics Maintain confidentiality Interact professionally with he family Respect diversity COMMENTS: 	avior consistent with the ARRT Code of		
 Provide for patient modesty COMMENTS: Model professional & ethical behalthics Maintain confidentiality Interact professionally with heamily Respect diversity COMMENTS: 	n solving skills in the practice of diagnos	tic	
 Provide for patient modesty COMMENTS: Model professional & ethical behaviors Maintain confidentiality Interact professionally with he family Respect diversity COMMENTS: Apply critical thinking and problem adiography Adapt procedure to patient of the patie	n solving skills in the practice of diagnos	tic	
 Provide for patient modesty COMMENTS: Model professional & ethical behands Ethics Maintain confidentiality Interact professionally with he family Respect diversity COMMENTS: Apply critical thinking and problem adiography Adapt procedure to patient of Adapt exposure techniques conditions 	evior consistent with the ARRT Code of mealthcare professionals, patients and estimate solving skills in the practice of diagnost condition	tic	FAIL

Over all ARRT requirements	PAS	S	FAIL				
You demonstrate competence in all procedures identified as n (M) on the Clinical Competency Procedure List.							
You demonstrate competence in 15 of the 30 elective (E) on the Clinical Competency Procedure List.							
TSA Assessment Score:	S		FAIL				
Each program outcome and the over-all requirements must ea	rn a rating	of "Pas	s"				
Student Name:	Student Name: ID #:						
Evaluator Signature:	Date:						

Ethical Code - ARRT

Preamble

Ethical professional conduct is expected of every member of the American Society of Radiologic Technologists and every individual registered by the American Registry of Radiologic Technologists. As a guide, the ASRT and the ARRT have issued a code of ethics for their members and registrants. By following the principles embodied in this code, radiologic technologists will protect the integrity of the profession and enhance the delivery of patient care.

Adherence to the code of ethics is only one component of each radiologic technologist's obligation to advance the values and standards of their profession. Technologists also should take advantage of activities that provide opportunities for personal growth while enhancing their competence as caregivers. These activities may include participating in research projects, volunteering in the community, sharing knowledge with colleagues through professional meetings and conferences, serving as an advocate for the profession on legislative issues and participating in other professional development activities.

By exhibiting high standards of ethics and pursuing professional development opportunities, radiologic technologists will demonstrate their commitment to quality patient care.

ARRT Code of Ethics

The Code of Ethics forms the first part of the Standards of Ethics. The Code of Ethics shall serve as a guide by which Certificate Holders and Candidates may evaluate their professional conduct as it relates to patients, healthcare consumers, employers, colleagues, and other members of the healthcare team. The Code of Ethics is intended to assist Certificate Holders and Candidates in maintaining a high level of ethical conduct and in providing for the protection, safety, and comfort of patients. The Code of Ethics is aspirational.

Use link to access the ARRT code of ethics. $\frac{https://assets-us-01.kc-usercontent.com/406ac8c6-58e8-00b3-e3c1-0c312965deb2/37b3dd0a-1049-4af9-91e4-ed639545b547/code-of-ethics.pdf$

Certification/Licensure

1. American Registry of Radiologic Technologists Certification (ARRT)

Upon completion of the Radiography Program, the graduate has met the professional educational requirements for certification by the ARRT and is eligible to apply to take the certification examination.

General qualifications for eligibility for certification by the ARRT require that candidates be of good moral character. If an applicant has ever been convicted of misdemeanor charges, a felony offense, military court martial, or honor code violation, they may elect to visit the ARRT website and complete an "Ethics Review Pre-Application Packet." This process will require court documents and evidence of having served the entire sentence, including probation and parole, with restoration of civil rights before being admitted to the certification exam. Students who have had previous convictions may apply to ARRT for precertification prior to program registration. Enrolled students may complete an ethics review up to six months prior to graduation. This review process assures that the learner will be eligible to sit for the certification examination upon program completion.

2. Licensure

In 2010, Wisconsin enacted a law which establishes licensing and permitting requirements for those who perform medical radiography or provide medical radiographic services. The 2009 Wisconsin Act 106, which created Chapter 462 of the Wisconsin statutes, requires that any person, who performs radiography or operates an X-ray machine or X-ray equipment, shall obtain a license to perform radiography.

ARRT certified radiographers will need to submit an application with proof of active ARRT certification and pay the required fees for the state license. Wisconsin does allow for Radiography program candidates to submit a licensing application for pre-approval to determine whether the individual would be disqualified from obtaining the credential due to their conviction record. This application may be submitted prior to entering the Radiography program. Additional details can be found at the website of Wisconsin Department of Safety and Professional Services, under Health-Licensed Radiographer. http://dsps.wi.gov

Students enrolled in an accredited radiography program may operate X-ray machines under the supervision of a credentialed and licensed Radiographer. Students may not be employed to operate an X-ray machine during the education process. Upon graduation, the new ARRT registered technologist may apply for a state of Wisconsin license.

Curriculum

The Radiography curriculum consists of 65 credits. Course descriptions are published on the NTC Website www.ntc.edu. Maximum program involvement shall not exceed 40 hours per week.

First Semester: FALL

Course Name and Nun	nber	Course Description	Hours/Week	Credits
College 101 – Course required by college not considered part of program courses	10-890-165	Examines proven strategies designed to help learners achieve greater personal, academic, and professional success. Learners will apply personal responsibility thinking and behaviors; self-management, awareness, and motivation strategies; as well as interdependence skills to develop a proactive life plan.	1 hr.	1
*Prerequisite: Admission to the Radiography Program	10-526-159	Introduces radiography students to the process and components of imaging. Students determine the factors that affect image quality including contrast, receptor exposure, spatial resolution and distortion.	2 hrs. lecture 2 hrs. Lab	3
*Prerequisite: Admission to Radiography program Pre/Corequisite: General Anatomy and Physiology	10-526-149	Prepares radiography students to perform routine radiographic procedures of the chest, abdomen, upper and lower extremities, and pelvis. Course includes considerations for mobile and trauma procedures. Students apply knowledge of human anatomy to position the patient correctly to achieve and evaluate optimal diagnostic quality images which includes identifying radiographically significant anatomy.	3 hrs. lecture 4 hrs. lab	5

* Prerequisites: Admission to Radiography program	10-526-158	Introduces students to the role of radiography in health care. Students apply healthcare communication techniques. Students are introduced to legal and ethical considerations, patient interactions and management, patient and provider safety, and pharmacology.	2 hrs. lecture 2 hrs. Lab	3
*Prerequisite: Admission to Radiography program, Clinical Orientation Completion Pre/Corequisite: Introduction to Radiography, Radiographic Procedures 1, Pre/Corequisite: Radiographic Imaging 1 Pre/Corequisite: Gen Anatomy & Physiology	10-526-168	This beginning level clinical course prepares radiography students to perform radiologic procedures on patients with extensive supervision and direction. Students apply radiation protection and standard precautions in the production of radiographic images while adhering to legal and ethical guidelines. An emphasis of the course is the development of communication and critical thinking skills appropriate to the clinical setting. This beginning level clinical course prepares radiography students to perform radiologic procedures on patients with extensive supervision and direction. Students apply radiation protection and standard precautions in the production of radiographic images in a health care setting while adhering to legal and ethical guidelines. An emphasis of the course is the development of communication and critical thinking skills appropriate to the clinical setting.	8-16 hrs. clinical	2
*Prerequisite: Two semesters of high school chemistry or one semester of college chemistry with a "C" or better.	10-506-177	Examines basic concepts of human anatomy and physiology as they relate to health sciences. Using a body systems approach, the course emphasizes the interrelationships between structure and function at the gross and microscopic levels of organization of the entire human body. It is intended to prepare health care professionals who need to apply basic concepts of whole-body anatomy and physiology to informed decision-making and professional communication with colleagues and patients. (This course also provides the foundation, and is prerequisite to, Advanced Anatomy and Physiology.	3 hrs. lecture 2 hrs. lab	4
		Total hours First Semester	28 hrs.,	
			13 RAD (4 Ger	

Second Semester: SPRING

Course Name and Numbe	r	Course Description	Hours/Week	Credits
*Prerequisite: Admission to the Radiography Program, Prerequisite: Radiographic Imaging	10-526-230	Explores the factors that impact image acquisition, display, archiving and retrieval are discussed. Guidelines for selecting exposure factors and evaluating images within analog and digital systems. Principles of digital system quality assurance and maintenance are presented.	1 hrs. lecture 2 hrs. lab	2
*Prerequisite: Admission to Radiography program, Radiographic Procedures 1, Prerequisite: General Anatomy and Physiology	10-526-191	Prepares radiography students to perform routine radiographic procedures of the skull, facial bones, sinus, spine, bony thorax, gastrointestinal, urological, and special studies. Course includes considerations for contrast, mobile, surgical and trauma procedures. Students apply knowledge of human anatomy to position the patient correctly to achieve and evaluate optimal diagnostic quality images which includes identifying radiographically significant anatomy.	3 hrs. lecture 4 hrs. lab	5

This course is designed to review and develop fundamental concepts of mathematics pertinent to the areas of: 1) This course is designed to review and develop fundamental concepts of mathematics pertinent to the areas of: 1) This course is designed to review and develop fundamental concepts of mathematics pertinent to the areas of: 1) This course is designed to review and develop fundamental concepts of mathematics pertinent to the areas of: 1) This course is designed to review and develop fundamental concepts of mathematics pertinent to the areas of: 1) This course is designed to review and develop fundamental concepts of mathematics on the areas of: 1) This course is designed to review and develop fundamental concepts of mathematics on a rither to probabilities in two variables, finding areas and volumes of geometric figures, applying stimlar and congruent triangles, converting measurements within and between U.S. and metric systems, applying Pythagorean Theorem, solving right and oblique triangles, calculating central and spread measures, and summarizing and analyzing data. Written Communication This course is designed for learners to develop knowledge and skills in all aspects of the writing process. Planning, organized and summarized and content. Also develops critical reading and thinking skills through the analysis of a variety of written documents. This course is designed for learners to develop knowledge and skills in all aspects of the writing process. Planning, organizing, writing editing and revising are applied through a variety of activities. Students will analyze audience and purpose, use elements of research and format documents using standard guidelines. Individuals will develop critical reading skills through analysis of various written documents. Total hours Second semester Total hours Second semester Total hours Second semester Total hours Second semester Total hours Second semester	Radiographic Clinical 2 *Prerequisite: Radiography Clinical 1	10-526-192	This second level clinical course continues to prepare radiography students to perform radiologic procedures on patients with considerable direct and limited indirect supervision. Students apply radiation protection and standard precautions in the production of radiographic images in a health care setting while adhering to legal and ethical guidelines. An emphasis of the course is the development of communication and critical thinking skills appropriate to the clinical setting.	16 hrs. clinical	2
revising, and editing. A variety of writing assignments is designed to help the learner analyze audience and purpose, research and organize ideas, and format and design documents based on subject matter and content. Also develops critical reading and thinking skills through the analysis of a variety of written documents. This course is designed for learners to develop knowledge and skills in all aspects of the writing process. Planning, organizing, writing, editing and revising are applied through a variety of activities. Students will analyze audience and purpose, use elements of research and format documents using standard guidelines. Individuals will develop critical reading skills through analysis of various written documents. Total hours Second semester 10 RAD Credits	College Mathematics	10-804-107	concepts of mathematics pertinent to the areas of: 1) arithmetic and algebra; 2) geometry and trigonometry; and 3) probability and statistics. Special emphasis is placed on problem solving, critical thinking and logical reasoning, making connections, and using calculators. Topics include performing arithmetic operations and simplifying algebraic expressions, solving linear equations and inequalities in one variable, solving proportions and incorporating percent applications, manipulating formulas, solving and graphing systems of linear equations and inequalities in two variables, finding areas and volumes of geometric figures, applying similar and congruent triangles, converting measurements within and between U.S. and metric systems, applying Pythagorean Theorem, solving right and oblique triangles, calculating probabilities, organizing data and interpreting charts, calculating central and spread measures, and summarizing and analyzing	3 hrs.	3
English Composition 1 Organizing, writing, editing and revising are applied through a variety of activities. Students will analyze audience and purpose, use elements of research and format documents using standard guidelines. Individuals will develop critical reading skills through analysis of various written documents. Total hours Second semester 3 hrs. lecture 3 hrs./week 10 RAD Credits		10-801-195	revising, and editing. A variety of writing assignments is designed to help the learner analyze audience and purpose, research and organize ideas, and format and design documents based on subject matter and content. Also develops critical reading and thinking skills through the analysis of a variety of written documents. This course is designed for learners to develop knowledge	3 hrs. lecture	3
10 RAD Credits	English Composition 1	10-181-136	organizing, writing, editing and revising are applied through a variety of activities. Students will analyze audience and purpose, use elements of research and format documents using standard guidelines. Individuals will develop critical reading skills through analysis of	3 hrs. lecture	3
			Total hours Second semester	32 hrs./w	eek

Third Semester: SUMMER (9 weeks)

Course Name and Number		Course Description	Hours/Week	Credits
Radiography Clinical 3	10-526-193	This third level clinical course prepares radiography	24 hr.	2
		students to perform radiologic procedures on patients with		
		varying degrees of direct and indirect supervision.		
*Prerequisite: Radiography Clinical 2		Students apply radiation protection and standard		
Trerequisite. Hadiography elimear 2		precautions in the production of radiographic images in a		

		health care setting while adhering to legal and ethical guidelines. An emphasis of the course is the demonstration of communication and critical thinking skills appropriate to the clinical setting.		
Introduction to Diversity Studies	10-809-172	Introduces learners to the study of diversity from a local to a global environment using a holistic, interdisciplinary approach. Encourages self-exploration and prepares the learner to work in a diverse environment. In addition to an analysis of majority/minority relationships in a multicultural context, the primary topics of race, ethnicity, age, gender, class, sexual orientation, disability and religion are explored.	3 hrs. lecture	3
		Total hours Third Semester	27 hrs./w	veek
			3 RAD Cre	dits
			6 Gen E	d

Fourth Semester: FALL

Course Name and Number		Course Description	Hours/Week	Credits
*Prerequisite: Admission to the Radiography Program	10-526-194	Introduces radiography students to the principles and application of x-ray technology. Students analyze how x-rays are produced and determine the corrective actions necessary for common equipment malfunctions.	3 hrs. lecture	3
*Prerequisite: Admission to the Radiography Program or department approval	10-526-231	Introduces radiography students to imaging modalities with an emphasis in computed tomography and cross-sectional anatomy.	2 hrs. lecture	2
Radiography Clinical 4 *Prerequisite: Radiography Clinical 3	10-526-199	This fourth level clinical course prepares radiography students to perform radiologic procedures on patients. The student transitions from direct to indirect supervision as competency performance increases. Students apply radiation protection and standard precautions in the production of radiographic images in a health care setting while adhering to legal and ethical guidelines. Students are encouraged to demonstrate independent judgment in the performance of clinical competencies.	24 hrs. clinical	4
*Prerequisite: Admission to the Radiography Program or department approval	10-809-198	This introductory course in psychology is a survey of the multiple aspects of human behavior. It involves a survey of the theoretical foundations of human functioning in such areas as learning, motivation, emotions, personality, deviance and pathology, physiological factors and social influences. It directs the student to an insightful understanding of the complexities of human relationships in personal, social and vocational settings.	3 hrs. lecture	2
		Total hours Fourth Semester	32 hrs./w	reek
			8 RAD Cre	dits
			3 Gen E	d

Fifth Semester: SPRING

Radiography Protection and Biology 10-526-197 Prepares radiography students to protect themsel others from exposure to radioactivity. Students extended the characteristics of radiation and how radiation		Course Description	Hours/Week	Credits
		Prepares radiography students to protect themselves and others from exposure to radioactivity. Students examine the characteristics of radiation and how radiation affects cell biology. Students apply standards and guidelines for radiation exposure.	3 hr. lecture	3
*Prerequisite: Imaging Equipment Operation, Prerequisite: Admission to the Radiography program	10-526-195	Prepares radiography students to analyze radiographic images for quality. Students apply quality control tests to determine the causes of image problems including equipment malfunctions and procedural errors.	1 hrs. lecture 2 hrs. lab	2
Radiographic Pathology *Prerequisite: Admission to the Radiography program	10-526-189	Prepares radiography students to determine the basic radiographic manifestations of pathological conditions. Students classify trauma related to site, complications, and prognosis and locate the radiographic appearance of pathologies.	1 hrs. lecture	1
Radiographic Clinical 5 *Prerequisite: Radiography Clinical 4	10-526-190	This fifth level clinical course prepares radiography students to perform radiologic procedures on patients with limited direct and mainly indirect supervision. Students apply radiation protection and standard precautions in the production of radiographic images in a health care setting while adhering to legal and ethical guidelines. Students are encouraged to demonstrate independent judgment in the performance of clinical competencies.	21 hrs. clinical	4
Speech	10-801-198	Explores the fundamentals of effective oral presentation to small and large groups. Topic selection, audience analysis, methods of organization, research, structuring evidence and support, delivery techniques and other essential elements of speaking successfully, including the listening process form the basis of the course.	3 hrs. lecture	3
		Total hours Fifth Semester	31 hrs./w	/eek
			8 RAD Cre	dits
			3 Gen E	d

Sixth Semester: SUMMER (5 weeks)

Course Name and Number		Course Description	Hours/Week	Credits
*Prerequisite: Admission to the Radiography Program	10-526-174	Provides preparation for the for the national certification examination prepared by the American Registry of Radiologic Technologists. Simulated registry examinations are utilized.	8 hrs.	2
Radiography Clinical 6	10-526-198	This final clinical course requires students to integrate and apply all knowledge learned in previous courses to the production of high-quality images in the clinical setting with minimal direct and primarily indirect supervision. Students apply radiation protection and standard precautions in the production of images in a health care	32 hrs. clinical	1

*Prerequisite: Admission to the Radiography Program or department approval	setting while adhering to legal and ethical guidelines. Students are encouraged to demonstrate independent judgment in the performance of clinical competencies.		
	Total hours Sixth Semester	40 hrs./w	/eek
		4 RAD Cred	dits
	Total Program Credits	65 cred	its

Program Requirements for Graduation

To earn an associate degree, a student must successfully complete the curriculum in effect when they began the program and demonstrate their competencies. A minimum of 65 credits and a grade point average (GPA) of 2.0 - C or better is required in all courses that are needed for graduation. Students should access "MyNTC" and utilize the "myinfo" tab to see degree progress. NTC Radiography program advising is available by meeting with program faculty and the college advising specialist for health in student services. Students may schedule appointments as needed. It is the obligation of each student to assume responsibility for understanding and fulfilling the requirements of the program and institution for graduation.

Transfer Credit and Credit for Prior Learning

Transfer Credit or Credit for Prior Learning may be earned when you transfer from another institution to NTC. Student Records will review your official transcript from the regionally accredited institution to determine if any previous credit earned can be applied to your program. Students are encouraged to use Transferology, a nationwide database of selected accredited institutions for a preliminary unofficial transfer evaluation.

Please refer to https://www.ntc.edu/admissions/credit-prior-learning/transfer for specific details.

For Radiography, no more than 49% of program courses may be transferred in to NTC. (JRCERT 11.407A iv Accreditation Policies) In addition, all American Registry of Radiologic Technology (ARRT) required skills/competencies from each transferred course must be demonstrated to receive transfer credit. Transcript evaluation and skills demonstration must occur prior to the start of the semester in which the course is offered at NTC.

Academic Policies and Procedures

NTC Student Policies and Procedures

Please review all of the NTC Current student procedures and personal conduct requirements published on the NTC website www.ntc.edu current students – student guidelines and procedures. The Radiography Program follows college policies in each of these areas.

Academic Evaluation

Theory course performance is evaluated following the learning and assessment plans in individual course syllabi. Student progress is available throughout the semester by checking your grade in the Canvas course grade center or requesting to meet with the course instructor.

Health Insurance Portability and Accountability Act of 1996 (HIPAA)

HIPAA requires confidentiality of all protected health information during the clinical education experience. Information obtained in the form of verbal, written, pictorial or electronic means are all covered as protected health information. Students who require access to patient health information as part of the clinical experience, will protect the information in accordance with the policies and procedures of the site and NTC. Students will not disclose or request protected health information in a manner that violates policies and procedures of NTC, the clinical affiliate, or state and federal law.

- 1. Students who violate patient confidentiality will result in disciplinary actions and may be subjected to immediate dismissal from the program depending on the violation severity.
- 2. HIPAA involves both civil and criminal penalties for violations. Prison time and fines are possible for violations.
- 3. Based on individual health care facility requirements, student may have to complete HIPAA training and sign confidentiality agreements at their clinical sites.

Clinical sites have the right to revoke all clinical privileges for any HIPAA violation.

Radiography Lab Procedures and Guidelines

PURPOSE: To ensure proper handling of materials and equipment in the Radiography Suites.

SECTIONS COVERED:

- A- Proper lab attire
- B- Energized X-ray room safety and protocols
- C- Darkroom safety and protocols
- D- C-arm and X-ray Portable use
- E- Computerized and Digital Radiography equipment guidelines
- F- General Safety guidelines

NOTE:

This is a general guide only-specific procedures will be outlined by radiography program faculty during scheduled lab times. For related procedures, see NTC student handbook.

Student negligence of any outlined procedures and guidelines will be dealt with according to the severity of the incident.

Actions taken could include (but are not limited to):

- 1) discipline in the form of grade point deductions
- 2) incident report filed with the radiography program, building maintenance staff, and/or student health services.

Questions/concerns regarding lab equipment use and this procedure guide should be directed to:

Radiography Program Director or Radiography Clinical Coordinator

SECTION A

Proper lab attire

- Anyone performing radiographic experiments using x-rays and those present during these exposures <u>must</u> wear their assigned radiation badge in the lab.
- 2 Student and faculty without such badges will not be allowed to participate in experiments or demonstrations. Make-up lab sessions are at the instructor's discretion.
- 3 Students are encouraged to wear a warm-up scrub jacket, lab coat or smock if the potential for soiling exists. EXprocessor experiments, x-ray room/C-arm equipment manipulation. NTC nor its faculty/employees shall be responsible for the dirtying or destruction of garments worn during lab activities.

SECTION B

Energized Radiography (X-ray) room safety and protocols

- Students are prohibited from making radiographic exposures without radiography faculty supervision. Faculty supervision is defined as a radiography faculty member is within the confines of the lab and is aware of the x-ray exposures being made beforehand.
- 2 All students and faculty will remain outside the x-ray room during an exposure.
- During fluoroscopic demonstrations/experiments, all faculty and students in the room must wear their assigned radiation badge at the collar of a lead apron worn appropriately.
- 4 No live animals (this includes humans) shall be x-rayed for any lab experiments or demonstrations.
- 5 Items to be x-rayed must be approved by radiography program faculty prior to imaging.
- All equipment in the energized lab shall be handled with care. Initial instruction on the x-ray table, tube & control panel must be given to the student by program faculty prior to equipment manipulation.
- 7 As per radiation safety measures all doors to the energized room must be closed prior to x-ray exposures.

SECTION C

Darkroom safety and protocols

- Only faculty is allowed to turn on and shut off the film processor.
- Before opening film bin, always close the darkroom door tightly. Leave the door open when finished. If the door is closed, always knock and wait before opening the door.
- When running films or filling cassette with film, the white light must be off and the red safelight may turned on. (Laser film requires total darkness-never run this film in the darkroom processor).
- When refilling cassettes with film, always close the film bin after each film is removed from it. Do not leave bin open while doing other darkroom activities.
- 5 Always re-cover all boxes within the film bin with their proper cardboard cover when done filling cassette(s).
- If leaving cassettes empty (not refilled with film), leave the cassettes open. Never open a closed cassette in normal light.

SECTION D

C-arm and X-ray Portable use

- The C-arm and/or the x-ray portable cannot be operated without supervision (see section B for supervision definition).
- 2 All students and faculty present during C-arm exposures must be wearing a radiation badge at the neck over a lead apron worn appropriately.
- 3 No live animals (this includes humans) will be imaged using the C-arm.
- 4 Items for potential flouroscopy will be approved by program faculty prior to imaging.
- All C-arm equipment and that equipment in the surgical suites will be handled with care and prior instruction on the C-arm shall be done before any manipulation is done.

SECTION E

Computerized Radiography (CR) and Digital Radiography (DR) Equipment Guidelines

- 1 Radiography program faculty shall supervise any CR or DR equipment use.
- 2 CR & DR equipment shall be handled with care and prior instruction by faculty is required before its use.
- 3 Any digital information inputted into the hard drive or PACS system must be approved prior to input.
- 4 Extreme care should be utilized with the digital plates.

SECTION F

General safety guidelines

- 1 When working with chemicals in the lab, disposable gloves must be worn. Hand washing after glove use is also required.
- 2 All energized radiographic equipment is key-protected. Keys are accessible to program faculty only.
- 3 MSDS sheets are accessible in the darkroom on various chemistry used in the processor and should remain there.
- Any spills must be reported to radiography faculty and cleaned up according to manufacturer specifications (see MSDS).
- 5 Eye wash station shall be used when any chemicals get into the eyes. Eye wash station is located on the darkroom sink. Any other chemical contaminations see MSDS sheets for guidelines.
- 6 If a fire occurs refer to the RACE acronym:
 - i. R Rescue-remove all people from area of harm
 - ii. A Alert- pull wall plug and call number next to plug
 - iii. C Contain-close doors to lessen the spread
 - iv. E Extinguish-see PASS acronym for extinguisher use
 - 1. (P-pull A-aim S-Squeeze S-sweep)
- Nearest fire alarm pulls are located near the main stairway to the lobby, and near the back hallway exit. Fire extinguishers are located outside the darkroom door, and in the classroom near the control panel. First aid kit is located in the Radiography classroom (HSC 3031) near the sink. Lab orientation will include review of exits, alarms, emergency equipment and its use.
- 8 Incidences of fire, chemical spill/contamination must be written up in an incident report given to radiography faculty.
- Any equipment plugged in prior to use must be unplugged after use. Pull cords at the plug, not the cord. Any loose/exposed wires must be reported to faculty. Do not attempt to repair it. Any equipment malfunctions must be reported to faculty.
- 10 If lifting heavy objects in the lab areas, please observe correct body mechanics.
- For liability reasons, please do not bring family members into the lab area when experiments/demonstrations are in session.
- 12 Food or drink is not allowed in the lab areas.

Academic Honesty and Honor Code within the Radiography Program

Although NTC does enforce an Academic Honesty policy, students enrolled in the Radiography Program are also held to the American Registry of Radiologic Technologists (ARRT) Honor Code. The registry application will ask each student to respond to questions about violations or sanctions related to ethics and honor codes. All candidates must sign a written consent under the Family Educational Rights and Privacy Act (FERPA) that allows ARRT to communicate with program directors to

obtain parts of your educational records concerning violations of any honor code. The NTC Radiography Program director must verify that each student has not had any ethical or honesty issues during the course of the Radiography Program. Students that have had a violation must submit documents for ARRT ethics review and may be ineligible to sit for the ARRT Registry. This would prohibit employment in the field of Radiography. Examples of violation of an honor code include: cheating, plagiarism, falsification of any clinical records, an inappropriate level of patient care, unsafe clinical practices, HIPAA violations, or attending class or clinical under the influence of drugs or alcohol. (Examples described by ARRT in Standards of Ethics in Practice, 2013. PowerPoint).

- **Plagiarism** presenting someone else's words, ideas, or data as your own work.
- Fabrication using invented information or the falsifying research or other findings.
- **Misusing** copyrighted materials
- **Cheating** misleading others to believe you have mastered competencies or other learning outcomes that you have not mastered. Examples include, but are not limited to:
 - Copying from another learner's work
 - Allowing another learner to copy from your work
 - Using resource materials or information to complete an assessment without permission from your instructor
 - Collaborating on an assessment (graded assignment or test) without permission from the instructor
 - Taking a test for someone else or permitting someone else to take a test for you
 - Selling or buying products such as papers, research projects or other artifacts that document achievement or learning outcomes.
 - Tampering with grades
 - Obtaining or distributing any part of an assessment

Testing Confidentiality:

- You may not disclose or discuss with anyone information about the items or answers seen in your exam (this includes posting or discussing questions on the internet and social media websites).
- You may not reconstruct exam items using your memory of your exam or the memory of others.
- You may not seek help from any other party in answering items (in person, by phone, text, email or electronic resources) during your exam.
- You may not remove exam items and/or responses (in any format) or notes about the exam.
- You may not copy, scan, photograph, save or reconstruct exam items during or following your exam for any reason.
- You will comply with any investigation that needs to be conducted.
- Note: If you witness any of the above behavior, or any irregular behavior that is in violation of the NTC Exam Rules, you are required to report it to NTC faculty and comply with any follow up investigation.

Online Exams utilize HonorLock and the following items may not be accessed at all during your exam:

- Any educational, test preparation or study materials not agreed upon with instructor in advance;
- Cell/mobile/smart phones, tablets, smart watches, MP3 players, fitness bands, jump drives, cameras or any other electronic devices;
- Weapons of any kind.

Whether on or off campus you are required to store your electronic devices (cell/mobile/smart phones, tablets, smart watches or other electronic devices) outside of the testing area. If you refuse to store your electronic devices you will not be allowed to take your exam. You will then be required to reschedule the exam and possibly incur a 10% reduction in the exam grade.

Program Grading Scale

The following grading scale is utilized in all radiography courses:

H H /510/0 :
Health/EMS/Science
93.5-100 A
91.5-93.4 A-
87.5-91.4 B+
83.5-87.4 B
81.5-83.4 B-
80.5-81.4 C+
79.5-80.4 C
64.5-79.4 D
less than 64.5 F

Didactic course grades are calculated as follows:

Assignments, Exams & Lab - 80% Final Examination - 20%

- 1. A course average of 75% must be attained to be eligible to sit for the final exam.
- 2. A score below 75% on the final examination constitutes failing the course.
- 3. An overall average of 80% must be obtained to pass the course.
- 4. Rounding: Grades are calculated to the tenth decimal point and rounded up for .5 or higher.
- 5. Final course grades can be viewed by going to www.ntc.edu, clicking on "my>NTC" and following the instructions listed. For more information on grading and academic procedures, please review the NTC Policies and Guidelines
- 6. Clinical Course grades are calculated with clinical assignments. See individual clinical syllabus for grade components.

Academic (Grade) Appeal Form

Students who receive a final academic grade that the student deems inaccurate or unjust have the right to appeal the academic decision. The Academic Appeal form will be used by students and staff to document the appeals process. The electronic version of the Academic Appeal form can be found at http://www.ntc.edu/current-students/policies.html#academic appeal

Allied Health Division Transfer Policy

POLICY STATEMENT

The Northcentral Technical College (NTC) Allied Health Programs accept transfer students based on academic standards*, evaluation of Transfer Portfolio, and program space availability. Transfer students should contact the admissions office to initiate the process whereby a Program Admissions committee will review application materials.

- Transfer requirements & submissions
 - a. NTC application and related fees
 - Review of NTC Criminal Background and Health Records information (http://www.ntc.edu/criminal-background)
 - c. Program Transfer Portfolio
 - i. Transcripts from a previous program
 - ii. Official high school or other college transcripts.

Note: A grade of C or better in pre-program and program courses is required for consideration of credit for prior coursework.

- iii. Academic standing form completed by previous program responsible party (i.e. Program Director or Dean)
- iv. Copies of completed clinical competencies from previous program
- v. Copies of syllabi from any program courses taken
 - Program courses completed more than 2 years prior will require time spent in refreshing content through course auditing or some other means as determined by the Program Admissions committee.

- vi. Personal letter that includes:
 - 1. Why the student wants to enter the program
 - 2. How the student plans on being successful

TRANSFER PROCESS

- a. Student will contact the admissions office to complete an application
- b. Student will compile and submit the Program Transfer portfolio to the appropriate Program Director for the program of choice.
- c. The Program Admissions committee will review the application materials.
- d. The student will be notified of the Program Admission committee's decision.
- e. Upon acceptance into the requested program, the student will be asked to meet with the Program Director of their requested program whereby the following will be discussed or outlined:
 - i. Timeline for completion of Certified Background requirements for clinical site acceptance and courses on campus
 - ii. Individualized learning plans specific to the student for content and skill competencies to assure the student is prepared for entry into the program at the level determined by the Program Admissions committee
 - iii. Process or timeline for potential skill examinations or checklist demonstrations

Note: As with all students in Health Division programs, any potential transfer student is required to satisfactorily complete all requirements and technical standards of the program to which they have been accepted.

*Student transferring from a college with the same accrediting body as NTC

Created: July 2014 Author: MBrueggeman

Reviewed by: Health Program Directors May 2015 Effective: August 2015

Student Performance Remediation and Due Process

Student Due Process

Student Due Process policies are located at www.ntc.edu under current students, policies and guidelines. These are designed for NTC students facing disciplinary action from campus violations or student ethics violations. This includes Behavioral Sanctions imposed by the college.

Remediation Plans

Remediation plans are used as a tool to help students succeed in the Radiography Program. Remediation plans may be developed with the student in situations where a student's clinical or didactic progress is deteriorating excessively or if they are experiencing an excessive loss of responsibility points in a clinical class. An individualized plan for the student to succeed is developed with input from both the student and the faculty member as they outline manageable steps to success. Plans will include steps for improvement that has a statement identifying skill/s to improve, identification of methods used as evidence of lack of skill, contain dated, actionable steps, faculty/student meetings during the plan and ways to determine success on meeting the goal. The plan should include college resources if appropriate, conferences and a completion deadline.

Due Process Dismissal or Behavior Dismissals

A student may be unsuccessful in the Radiography Program for other reasons including, but not limited to, academic misconduct (cheating), behavioral misconduct, inappropriate and unsafe behaviors. These students are not eligible for reentry into the Radiography program. NTC expected student behaviors can be located at the NTC website under Student Guidelines and Policies- Student Behavioral Guidelines and Student Code of Conduct.

In addition, the student will abide by procedures of the clinical education agency particularly in matters relating to patient care, patient/staff interactions and radiation protection. Unsafe or inappropriate clinical behaviors are cause for immediate dismissal from a clinical course and failing grade is assigned. Depending on the specific instance, the student may not be allowed back at a clinical site and program progression may not be possible. A student is subject to the same disciplinary

measures as an employee of a clinical education affiliate. Serious infractions of procedures of the clinical affiliate and unsafe behaviors may constitute grounds for immediate dismissal from the program without option of re-entry.

Examples are the confidentiality procedure, abusive language or actions, falsification of records, gross carelessness in patient care procedures, and tobacco, drug, or alcohol use during clinical assignments. This list is not inclusive. Clinical sites have a contracted right to refuse access by any student for specified reasons. Anytime a student fails a clinical course for any reason, they are not reassigned to that site for the second attempt.

Successful Progression

Program students who successfully complete all of the required Radiography courses of their current semester are eligible to enter the subsequent semester. Successful completion means earning a C (80%) or better in each 526 and science courses. Those transferring in from other colleges must have a C or better in program courses in order to progress. Students must obtain a C or better in any general education course that is a pre/co-requisite to any radiography program courses.

Students register for courses following the schedule and process established by NTC using the "myNTC" web portal.

Failure or Withdrawal of one or more Courses

Students who do not successfully complete all of the program courses may or may not be eligible to continue in their program based on pre and co requisites of the courses for the next semester. Withdrawing from a course may count as an unsuccessful attempt ("W" on transcript) according to the NTC Withdrawal policy.

- STUDENT MAY BE OUT OF PROGRAM SEQUENCE, BUT NOT OUT OF THE PROGRAM, IF ONE OF THE FOLLOWING OCCURS:
 - a. One unsuccessful attempt or failing grade for any single course
 - b. Two unsuccessful attempts or failing grades in two separate program courses The student will submit their intent to continue in the program in accordance with their program's handbook and work with the appropriate Program Director to create a plan for success and a plan for progression within the program. The student must successfully complete these courses the next time they are offered. This will lengthen the program for the student.
- STUDENT WILL BE DISMISSED FROM THE PROGRAM IF ONE OF THE FOLLOWING OCCUR:
 - a. Two unsuccessful attempts or failing grades for any single didactic or clinical course
 - b. Three unsuccessful attempts or failing grades for three different program courses
 The student will receive a letter of dismissal and information about re-admission.
- READMISSION PROCESS
 - a. See Allied Health Re-Admission Policy

Note: As with all students in Health Division programs, any potential re-admitted student is required to satisfactorily complete all requirements and technical standards of the program to which they have been accepted.

Allied Health Program Re-Admission Policy

Policy Statement

The Northcentral Technical College (NTC) Allied Health Programs may re-admit students based on academic standards*, evaluation of Admission Portfolio, and program space availability. Students wishing to be readmitted to an allied health program should contact the admissions office to initiate the process whereby the Allied Health Program Admissions committee will review application materials quarterly following the academic year calendar July 1st to June 30th.

- Requirements & Submissions
 - a. NTC application and related fees

- b. Review of NTC Criminal Background and Health Records information (http://www.ntc.edu/criminal-background)
- c. Admission Portfolio
 - i. Requesting student's success plan
 - ii. Unofficial Transcripts
 - iii. Personal letter that includes:
 - 1. Why the student wants to re-enter the program
 - 2. How the student plans on being successful
 - 3. How this re-admission will lead to graduation (please include relevant circumstance changes to lend to successful completion)

Readmission Process

- a. Student will submit the completed Admissions Portfolio to the Allied Health Admissions Committee via email attachments/scanned items to <u>steinbach@ntc.edu</u> or regular mail NTC Allied Health Admissions Committee c/o Emily Steinbach, 1000 W. Campus Drive, Wausau, WI 54401.
- b. Once your portfolio has been received by the committee, you will have an appointment scheduled to meet with the Allied Health Admissions Committee. You will receive notification of the date and time of your meeting via email. Please confirm the meeting date and time. If you cannot attend, you may be scheduled at a later date.
- c. The requesting student will meet with the Allied Health Admission Committee to:
 - i. Review Admission Portfolio with student
 - ii. Review Admission process
 - iii. Identify evaluation plan of theoretical, skill, and clinical knowledge to determine appropriate placement within the allied health program being requested if the student is permitted to enter the program. The student may need to demonstrate competencies of a previous program course(s), repeat a course, demonstrate success in a theory course before taking a clinical course, or start the program over. These are all to improve the student's ability to be successful as they progress through the requested program. A progression plan/learning contract may be utilized.
- d. The Allied Health Admission Committee will provide the student with a written decision and rationale within 3 weeks of the meeting.

Note: As with all students in Health Division programs, any potential re-admitted student is required to satisfactorily complete all requirements and technical standards of the program to which they have been accepted.

*Student transferring from a college with the same accrediting body as NTC

Revision 2018

Returning after Program Withdrawal or Multiple Failures

Students who withdraw from the program or do not achieve an 80% or better in any 526 Radiography course twice or have failed General Anatomy & Physiology (GAP) 3 times will be asked to submit a formal written request and supporting documentation to return to the Radiography Program. Returning applies only to students who were unsuccessful academically and not dismissed under due process. The request will be reviewed by the Re-Entry Committee composed of the Radiography Program Director, Associate Dean of Health, Radiography faculty member and the college advising specialist for health programs. The re-entry committee will review the request packet and schedule a meeting with the student to discuss their ability to return to the Radiography program.

The written request should include:

- Radiography Program Repeat Course Form
- A personal letter that addresses:
- Why the learner wants to re-enter the Radiography program.
- Why the learner was unsuccessful in the past.
- Why the learner will be successful this time.
- Outline of the learners' plan for success.
- Actions the learner has done to increase probability of success.
- Unofficial Transcripts of recent successful courses
- Reference letters (2) from an employer or other non-family individual who is familiar with the students' academic goals and abilities

The reentry candidate should consider taking low cost courses from the NTC Learning Center to increase basic skills that may have contributed to lack of success such as test taking strategies or study skills. The candidate may also complete support courses such as medical terminology, math, or related science courses.

The Re-entry Committee will provide the student with a written decision and rationale regarding re-entry within 10 business days of the meeting.

If the student is permitted to re-enter the Radiography Program, a learning contract will be developed with the student, outlining the student's Plan for Success. The plan will include assessment of theoretical, skill and clinical knowledge to determine appropriate placement within the Radiography program. The student may need to demonstrate competencies or written evaluations of a course(s), repeat a course, or start the Radiography program over, to improve the student's ability to be successful as they progress through the sequential courses. Consideration will be given to the length of time elapsed since the course was originally taken. Clinical health, orientation, criminal background checks, CPR and all required clinical documents and must be current, utilizing Certified Background.

Sites accepting students who have failed clinical due to dismissal from another site, have the right to know the reason(s) for previous dismissal, and may elect not to accept the student in a clinical class. Should sites refuse student for clinical classes, program re-entry will not occur. Students unable to continue in the Radiography Program will be counseled by the college advising specialist for health programs for alternate career paths.

Student Complaints

A complaint is an expression of dissatisfaction about something or someone that is the cause or subject of protest.

Informal Complaint – Students are encouraged to talk informally to the program faculty for any complaint. Students should follow the chain of command and first bring concerns to the instructor teaching the course with the intent to resolve the complaint at this level. Initially this may be an informal verbal conversation. If the complaint is not satisfactorily resolved with an informal conversation, the student should follow the formal complaint process.

Formal Complaint - A formal complaint should be submitted in writing utilizing NTC e-mail. NTC e-mail is utilized as the official method of correspondence. The formal complaint should be directed to the Radiography Program Director with the subject heading "Formal Complaint". This formal complaint e-mail should include a written narrative of concern, date of conversation with faculty member and outcomes to the program director. Within seven days, the program director will contact the student to schedule a meeting to review complaint and reach agreeable resolution. If there is no resolution at this point, the Associate Dean of Health or the Dean of Health may be contacted by either program director or student, to assist in the resolution of the complaint. The program director will forward initial documentation from the student and additional documentation from program director/student meeting to NTC Health leadership. The Dean of Health or Associate Dean of Health will respond to the student within seven days to schedule a review. Within fourteen days following the review, the student can expect final resolution from Health Leadership via NTC e-mail.

Should the complaint involve disciplinary action, or NTC Student Code of Conduct violations the student may follow NTC Due Process Procedures. NTC Student Code of Conduct available at www.ntc.edu

Academic (Grade) Appeal Form

Students who receive a final academic grade that the student deems inaccurate or unjust have the right to appeal the academic decision. The Academic Appeal form will be used by students and staff to document the appeals process. The electronic version of the Academic Appeal form can be found at http://www.ntc.edu/currents-utdents/policies.html#academic appeal

Discrimination and Harassment Complaints

Because discrimination and harassment, a form of discrimination, are illegal practices, and because these actions can cause serious harm to the productivity, efficiency, and stability of all activities taking place at, or sponsored by, Northcentral Technical College, the District will take specific steps to investigate and eliminate discrimination and harassment. Complaints may be reported either formally or informally.

Discrimination shall mean any difference in treatment in any service, program, course, or facility of the Northcentral Technical College District because of the person's political affiliation, age, race, creed, religion, color, handicap (disability), marital status, parental status, sex, national origin, ancestry, sexual orientation, pregnancy, arrest record, conviction record, services in the armed forces, genetic testing, or use or non-use of lawful products off the District premises during non-working or non-class hours.

Students should go http://www.ntc.edu/current-students/guidelines-procedures to read the full policy and reporting steps.

Radiography Program Clinical Preceptor (CP) - Role Description

Definition- A technologist at the student's clinical site that has been appointed as lead mentor.

Requirements- The appointed technologist must be an ARRT registered technologist for at least two years in good standing and has worked at this clinical site at least one year. This person should be in diagnostic radiology most of their shift or be available to the student when needed. Students evaluate clinical instructors yearly on the following:

- Is knowledgeable with regards to facility and department policies, procedures and routines.
- Models expert use of radiographic equipment, producing quality diagnostic images and trouble-shooting.
- Emulates great patient care by practicing customer service skills/(AIDET) and following HIPAA.
- Demonstrates strong interpersonal skills such as; friendly, tactful, respectful and cool in conflict.
- Willing to test students out on exams and checklists as needed.

- Evaluates students in an objective, fair and impartial manner.
- Likes mentoring and is an advocate for student success.

Responsibilities include (but are not limited to):

- Orientate new x-ray students to the staff and the radiology department
- Be the go-to person for any paperwork: such as schedules, evaluations and e-mails.
- Grade students on competencies they need (i.e. long forms) and short forms if needed.
- Quiz students on any checklists that they need which require a CP signature.
- Evaluate students at the end of every semester. Disseminate evaluations to other technologists to complete on students they have supervised.
- Inform NTC radiography faculty of any departmental changes or student concerns.
- Try and attend radiography program advisory board meetings, stay abreast of informational e-mails from NTC faculty.
- Complete clinical documentation as needed.
- Serve as a liaison between the clinical site, the students and NTC faculty.
- Monitor and seek ways to improve the clinical learning experience for all stakeholders.

Mentoring Role (not limited to CP's)

- Practice positioning for different exams students have learned in the classroom.
- Role play with the students regarding patient or physician conversation scenarios
- Assist the student in learning how to manipulate x-ray equipment effectively
- Tactfully and privately correct students when their behavior needs modification
 - Examples: inappropriate dress code or conversations, poor attitude or productivity poor positioning or technique choices
- Council and emulate proper etiquette in the clinical setting
- Be an advocate for radiography students and listen to their concerns- act on concerns if within your control. If not, share concerns with program faculty for program improvement.
- Evaluate images done in the department for quality and positioning. Take the time to point out other interesting findings or hints that would make a study go smoother.

Student conduct towards CPs:

- Students should not expect your undivided attention all the time- they should understand that patients and physicians come first.
- Students should not expect that every quiz/competency they do will be 100%. Clinical Preceptors need to evaluate fairly and honestly- this may mean failing an exam.
- Students cannot expect their CP's to be their advocate when they blatantly do something inappropriate. Students should understand disciplinary action may arise.

Clinical

Clinical Affiliations

Northcentral Technical College works with our community partners to provide the highest quality education to student radiographers. Facilities support the program by allowing students to work alongside their Imaging Department staff while providing patient care. Students are expected to following the policies and procedures of the clinical facility. The NTC Radiography program has affiliation partnerships with the following medical facilities:

Aspirus Clinic – Wausau Aspirus Stevens Point Hospital - Stevens Point
Aspirus Clinic - Weston Aspirus The Doctor's Clinic - Wisconsin Rapids

Aspirus Langlade Hospital - Antigo Aspirus Wausau Hospital - Wausau Aspirus Medford Hospital - Medford Marshfield Medical Center - Weston

Aspirus Merrill Hospital - Merrill Marshfield Clinic Wausau Center

Aspirus Riverview Hospital - Wisconsin Rapids Marshfield Medical Main campus- Marshfield

Clinical Orientation

Due to the many federal and state guidelines required for health care workers, a formal student orientation is required prior to the student starting clinical classes. Portions of this orientation are done on-campus and some via the clinical facility.

The clinical coordinator will contact each new student prior to the start of the fall semester to let them know their assigned clinical site. The letter will have additional directions and contact information for the clinical site to complete required site-specific orientation. This may include OSHA required safety training and hospital specific requirements. All orientation must be successfully completed one week prior to the first clinical assignment. Clinical affiliates can deny students access to clinical classes if orientation is not completed. Students would not be eligible to take the clinical class and progress in the program.

Student Assignments

The Clinical Education courses (526-168, 192, 193, 199, 190, and 198) are designed to match the theory presented in the academic radiography courses (526-149, 158, 159, 230, 191, 194, 195, 189,231 and 197). Students are assigned to clinical rotations according to a master plan based on area of concentration for the semester, educational value of the assignment, and to assure appropriate student/technologist and student/instructor supervision levels. The master plan of clinical assignments per semester is an attachment to this handbook. The learner will experience day, evening and Saturday assignments. Options to explore radiography related specialty areas occur throughout the six clinical courses.

Clinical Obligations

When students attend clinical classes, they must meet the following responsibilities:

- Provide transportation to and from assigned clinical classes
- · Provide appropriate uniform and shoes (See clinical dress policy for details)
- Complete clinical site required orientation
- Complete and maintain NTC Health Program Requirements to include required immunizations, CPR, Criminal Background Checks in ViewPoint (See policy NTC Health Program Requirements)
- Wear Radiation monitor provided by program
- Provide clinical case record book and lead markers purchased with books for Procedures 1 class
- Purchase clinical nametag from bookstore if not provided by clinical site
- Follow policies and procedures of assigned clinical site
- Complete MRI Screening & Safety before attending clinical assignment

Site placement

Learners are assigned a primary clinical site where the majority of clinical for the two years occurs. If placed at a smaller site, some assignments will be at a larger facility to experience a full range of Radiology services. Students must be able to provide transportation to and from clinical sites and the college main campus. Student requests for a specific clinical site will be taken into consideration. However, the health clinical coordinator and/or program clinical coordinator will make the final decision based on geographical spacing of all radiography students. If a change in enrollment takes place that opens a spot at another clinical site, a student may request to be moved for extenuating circumstances. This will only be allowed to occur during the first 2 weeks of semester one or if a site requests a replacement student if an enrollment change occurs. After this, changes will not be allowed as these strain clinical affiliation relationships. Faculty reserve the right to assign clinical sites and rotations.

Once the schedules are completed, they are available for students to review prior to the start of each semester. Clinical rotation schedules are available via the Canvas website for the clinical class. Competencies and requirements for each Clinical Education course are described in the individual course syllabi available on the Canvas website for the course.

Schedule Changes

Prior to the start of the semester the clinical coordinator allows an opportunity to reschedule some assignments to accommodate student requests. Assignments need to be altered for like assignments taking into consideration maintaining the student/tech ratios. All schedule changes are at the discretion of the clinical coordinator. If students are aware of scheduling conflicts throughout the semester, they should contact the clinical coordinator to attempt to alter schedules. All requests should be submitted a minimum of 16 hours prior to scheduled assignment. Faculty reserve the right to deny any schedule changes. Students will not be allowed to alter course schedules for early release of semester 6 clinical assignments. Clinical days range from 4 – 8 hour assignments. Scheduling greater than eight-hour shifts is discouraged and changes or make-up hours will not be allowed in excess of a ten-hour assignment. At no time do students "replace" or substitute for staff when scheduled for clinical education courses. Students will sign statement verifying that if they elect to make changes in their clinical schedule, they may voluntarily exceed 40 hours program involvement per week.

Clinical Attendance

Radiography students will be required to attend all clinical assignments as scheduled by the clinical coordinator. Students utilize time clocks to check in when they arrive for each clinical assignment, and to check out when they finish each session. Completed cards should be returned to the clinical coordinator.

Students are expected to report if they will be absent or tardy due to unavoidable circumstances.

The student must call the site clinical instructor, or in their absence, the lead technologist, before the shift is to begin at their assigned clinical site. A message should also be left on the voice mail of the clinical office, 715/847-2000, Ext. 54406. Failure to do so will result in Responsibility point loss for the radiography clinical course.

Habitual tardiness and absenteeism (in excess of three per semester) may result in a reduction of the final grade for that clinical course and possible course failure. Students are responsible for scheduling missed assignments with the clinical coordinator when they next return to clinical class. Students must complete all assigned hours for the course. Each hour short will result in loss of responsibility points up to 4. In excess of 4 hours short constitutes course failure.

Student Clinical Responsibilities

In order to actively participate, the student must be prepared for each assigned clinical day. If inadequately prepared, the student may be dismissed from the clinical experience and the rotation will be reassigned. Responsibility points will be lost

Students are expected to:

- 1. Report to clinical on time in the morning, after lunch, and from breaks.
- 2. Check out with their responsible technologist before leaving assigned clinical area.
- 3. Actively participate in all cases going on in their assigned area.
- 4. Act in a professional and courteous manner to patients, staff, and coworkers as a representative of the clinical site.
- 5. Provide patient care at their level of competence.
- 6. Follow directions as given by their responsible technologist.
- 7. Leave cell phones and other PDA's (smart watches) in their assigned locker or in their coats/bags and only check it during breaks.
- 8. Have site name badge, radiation monitors, markers and pocket notebooks available for each assignment.
- 9. Wear clean, professional attire following site dress codes.
- 10. Review clinical syllabus objectives, assignments and deadlines to complete assessments timely.
- 11. Record cases involved with in individual Clinical Manual. Identify supervising Radiographer for each examination, student level of participation and if the examination had repeated images.

Clinical Assignment/Rotations

526-168 Fall 1 st Year (180 hours) Clinical-1-2 <i>DE credits</i> Avg. 2- 8 hour days /week for 12 weeks	526-192 Spring 1 st Year (180-hours) Clinical-2-2 DE credits 2 - 8 hour days/week	526-193 Summer (180 hours) Clinical 3-2 <i>DE credits</i> 3-8 hour days/week	526-199 Fall 2 nd year (360 hours) Clinical-4- <i>4 DE credits</i> 3- 8 hour days/week	526-190 Spring 2 nd yr (360 hours) Clinical 5- <i>4 DE credits</i> 3 - 8 hour days/week	526-198 Summer 2 nd (90 hours) Clinical 6-1 DE credit 2 - 8 hour days/week
.5 Orientation .5 Office & File Room 2 Days Transport 4 General 3 Chest/General 4 Days Fluoro 3 Days Portable 3 Days PM 2 Saturdays	3 Fluoro Weeks 3 PM Weeks 2 OR At Your Site 4 General Weeks 2 Portable Weeks 2 Saturdays	3 Day OR- At Your Site 6 Days General 3 Days PM 5 Days Fluoro 4 Days Portable 1 Saturday	1 Option Week 2 PM Weeks 1 CT Week 1 MRI Week 2 OR Weeks 3 General Weeks 2 Portable Weeks 2 Fluoro Weeks 2 Saturdays	2 Option Weeks 2 OR Weeks 2 PM Weeks 2 Fluoro Weeks 3 General Weeks 1 Portable Week 1 Angio/Cath Lab Week 2 Saturdays	2 Days Option 2 Days 11-7 Nights 2 Days PM 2 Days OR 2 Days General 1 Saturday
Tuesday or Thursday	Tuesday & Thursday	Monday - Friday	Monday, Wednesday, Friday	Monday, Wednesday, Friday	Monday - Friday

Clinical Behaviors

Modeling Integrity Regarding Clinical Education

Ten percent of each clinical course grade is based on the ability of the student to exhibit responsible work habits that are expected of health care professionals. Each student starts with ten points. Points are lost when behaviors occur that would not be acceptable in our field. The following are reasons for a loss of Integrity points for the student. Excessive loss of points will result faculty creating a Learning Contract to help the student succeed. — See Learning Contract area in Handbook for details.

- 1. Unexcused or unreported absence: If absent or tardy, the student must call the clinical instructor or staff technologist before their assignment begins. See Clinical Attendance
- 2. Altering clinical education schedules without prior approval: All schedule changes must be approved by Clinical Instructor on duty at NTC Wausau Hospital office at 715-847-2000 x54406.
- 3. Failure to reschedule makeup time with clinical coordinator in a timely fashion before the end of the semester. If absent, the student should contact the clinical instructor on duty at the Wausau Hospital with a reschedule plan. Offsite students must reschedule with the clinical site, as well as with the clinical coordinator so that changes can be made on master schedule at Wausau Hospital. Students must complete all assigned hours for the course. Each hour short will result in loss of responsibility points up to 4. In excess of 4 hours short constitutes course failure.
- 4. Tardiness or excessive absenteeism (greater than 3 per semester): Punching in late; punching out early. Excessive schedule changes (greater than 3 per semester for first year, 5 for second).
- 5. Failure to meet deadlines: All deadlines for checklists, competency evaluations, and case record book checks are specified in course syllabus located on the Blackboard website for the course.
- 6. Any noncompliance with procedures for the program or clinical affiliate: Examples: Not in assigned area, noncompliance with dress code; smoking policies, expired CPR, TB or not updating Certified Background Records
- 7. Leaving clinical site during scheduled session without approval.
- 8. Altering student's own or another student's time card in any way; punching in or out for another student or failure to turn in time cards biweekly and prior to the end of the semester.
- 9. Forgetting to change radiation monitoring badges when new ones become available- or losing the radiation badge more than once.
- 10. Taking over 2 attempts to complete competencies and checklists will lose responsibility points as well as require a remediation plan with the clinical coordinator.
- 11. Failure to schedule option rotations properly. Option rotations must be scheduled at least one week ahead of time and 1 month ahead if going to another site. Permission must be obtained from individual department heads. Option checklist needs to be completed. Case study must be completed if applicable.
- 12. Failure to be adequately prepared for clinical experience: No markers, name badges, radiation monitors, pocket notebooks, etc.
- 13. Other non-compliances not mentioned previously or situations displaying irresponsible behavior based on the discretion of the instructors.

Personal Appearance

The personal appearance and demeanor of Radiography students reflect both the college and the assigned clinical site. Patients have expectations of a professional. A professional appearance is required.

The uniform dress code is one adopted by NTC for use in its clinical affiliations.

- 1. *Hair:* Hair must be clean, neatly combed, and controlled. Hair longer than shoulder length must be pulled back securely. Facial hair must be neatly groomed.
- 2. *Fingernails:* Fingernails should be clean and kept to an appropriate length (1/4") so as not to cause injury to patients. Dark nail polish, artificial nails and nail extenders are not allowed. Some sites allow no nail polish.

- 3. *Personal Hygiene*: Personal hygiene should be adequate so as not to be offensive to patients or fellow workers. Students shall be fit for clinical education through good health habits, proper meals, sufficient rest, and cleanliness. Frequent hand washing is essential. Cologne or perfumed lotions and sprays are discouraged.
- 4. *Gum Chewing, Eating, and Drinking:* Gum chewing, eating, and drinking is not permitted while in view of patients and should be limited to employee break rooms.
- 5. Students must wear clean professional looking uniforms on duty.

Footwear:

- a. Walking style, leather tennis shoes or uniform shoes, clean and in good repair
- b. Socks are required

Uniforms

All sites require scrub uniforms. Students may select their professional preference of scrub designs although solid pants and a solid or print scrub shirt are usually acceptable. Students may elect to purchase a lab coat to wear in departments that are cold.

- 6. Tattoos: Each clinical site reserves the right to request that tattoos be covered during clinical assignments.
- 7. *Jewelry*: Only jewelry which does not pose a hazard for the employee or patient may be worn. Examples of dangerous jewelry include dangling earrings, earrings larger than a nickel, loose necklaces or bracelets, large or sharp rings. Learners are encouraged to remove rings as they pose difficulty with gloves and maintaining cleanliness. Each clinical site reserves the right to request that any jewelry be removed or covered during clinical assignments.
- 8. Piercings most clinical sites require that piercings, other than ears, must be covered or removed. Students may be asked to remove facial piercings at your assigned clinical site.
- 9. Surgical gowns, gloves, caps, masks, and booties to be worn over shoes will be provided by the hospital when required for surgical assignment, but not provided for rotations outside of the surgical areas. Site provided attire must not be worn outside the clinical site.
- 10. Students are required to wear the radiation monitoring badge at all times while in a clinical assignment or when required for lab procedures in the NTC radiography suite. Dosimeters are considered part of the proper complete uniform.
- 11. Lead aprons, thyroid collars and gloves are provided by the hospital and shall be worn whenever the student is in an examination when exposure may occur.
- 12. Lead markers: All students are required to have one complete set of lead R & L markers. These will be available at the NTC bookstore.
- 13. Name badges: All students are required to wear name tags whenever attending a clinical site. Name tags may be issued by the institution or may be purchased through NTC Bookstore.
- 14. Clinical sites may ask a student to leave the facility if not appropriately dressed. Missed clinical assignments will be made up.

Cell Phone, Personal Digital Assistants (PDA) & Web Social Networking.

During clinical assignments, students may utilize phones between cases as per site guidelines. Computers or tablets may be utilized during down times to work on course work AFTER 5 PM and only with staff permission. Utilization of social media or other entertainment sites is prohibited.

Due to confidentiality of clinical cases, students may not discuss any clinical related cases outside of the health care environment. Patient Protected Health Information may not leave the health care facility. Photographs, video, or audio may not be taken/recorded within the healthcare facility. Do not post or discuss any clinical sites, patient information or cases on social media sites. Even if you feel that it cannot be tracked to a specific patient, it can be a HIPAA violation. Confidentiality violations are cause for disciplinary actions and/or dismissal from a clinical site or Radiography program. Students are held to confidentiality policies at each site provided as part of site orientation.

Breaks and Lunches

All students assigned to five hours or more clinical will have a 1/2 hour lunch period. Fifteen-minute breaks per four-hour assignments occur as workload permits. Students should follow meal and break procedures of the assigned clinical site. Students who elect to leave the medical facility during meals must punch out on their time card. In rare instances due to heavy caseload, when a student elects to miss a meal to assist clinical staff, the student is encouraged to take a meal at a later time, or if not feasible they will be given clinical credit. The supervising radiographer should sign time card to verify occurrence.

MRI Safety in Clinical

Prior to starting clinical in the first fall, new radiography students will view a video on MRI safety in Canvas, NTC's learning management system. The student confirms watching this video by answering questions related to the video.

Students then complete an MRI questionnaire. This questionnaire is to be filled out during clinical orientation, the second week of the fall semester by all students. Any answers of yes, will be followed up on by NTC radiography faculty and MRI staff. Due to the nature of MRI, students rotating through MRI with any of the conditions mentioned on the form may not be able to go into the actual MRI room without documentation of a recent MRI scan or a negative Foreign Body Orbit x-ray image. HIPAA will be followed regards to health information- it will remain confidential

Students will be rotated through various other modalities in their 2nd year of clinical. One of these will be MRI. Prior to this rotation, students must complete an updated MRI safety record form. Should a student check yes to any of the items listed, they must follow up with program faculty. Any changes in health that would result in answering yes to any area on the MRI safety record form must be reported to program faculty. See MRI safety form attachment.

Revised on 1/22

Student Supervision

Faculty members visit clinical sites to meet with on-site clinical preceptors, leadership and students. Site clinical preceptors and staff radiographers supervise students on a one-to-one basis. Job descriptions for staff radiographers designate instruction and supervision responsibilities.

Direct Supervision is defined as the technologist is in the room working with the student. The technologist **must** check all positioning and exposure factors prior to the student making an exposure.

Indirect Supervision is defined as that supervision provided by a registered radiographer *immediately available* to assist students regardless of the level of student achievement. It is used in areas where a student has shown competency.

Immediately Available is interpreted as the presence of a registered radiographer adjacent to the room or location where a radiographic procedure is being performed should the student require assistance. (This **must** be in person, not by phone, video or intercom.)

Competency: The student has completed formal classroom lecture on the procedure, successfully passed a written test, and shown proficiency in the clinical setting to the clinical instructors. The student may now complete this exam in the department with indirect supervision. Until a student achieves and documents competency in any given procedure, all clinical assignments shall be carried out under the direct supervision of qualified radiographers. The parameters of direct supervision are:

- 1. A qualified radiographer reviews the order and evaluates the condition of the patient in relation to the student's knowledge. This assures that the patient's condition does not require special consideration and additional staff to complete the exam.
- 2. A qualified radiographer is present during the examination, reviews and approves the images.
- 3. <u>Unsatisfactory images shall be repeated ONLY in the presence of a qualified radiographer, regardless of the student's level of competency.</u>
- 4. A student must be DIRECTLY supervised until they have proven competency at an exam or procedure. Once competent, they may be indirectly supervised.

- 5 Students must be supervised at the level of their competency and not less than indirect supervision. This means students are never left alone in the department, in surgery, or completing a portable or C-arm procedure. A technologist must be immediately available at all times.
- 6. Image quality should be evaluated by a registered radiographer prior to an image being passed for radiologist interpretation.
- 7. NOTE: Students may NOT perform radiographic procedures on known pregnant patients, regardless of circumstances. They may assist the radiographer only.
- 8. Student cannot hold patients or image receptors during procedures when other immobilization methods are the appropriate standard of care.

Clinical Procedures - Section Functional Ability Criteria

- NTC has developed functional ability criteria that students must meet with or without reasonable accommodations.
- It is the intent of NTC to fully comply with Section 504 of the Rehabilitation Act of 1973, the Americans with Disabilities Act (ADA) of 1990 and the ADA Amendment Act of 2008.
- NTC offers reasonable accommodations to students with a disability. Reasonable accommodations include
 modifications or adjustments that allow individuals with disabilities to gain equal access and have equal
 opportunities to participate in NTC's courses, services, activities and use of NTC's facilities.
- When considering potential disability accommodations, NTC will engage in an interactive process to explore if any
 accommodations might effectively allow an individual to participate in and satisfy the criteria of the program. NTC
 will make any such reasonable accommodations that do not pose an undue hardship for NTC, produce a threat to
 the health and safety of others or substantially alter the nature of the program.
- Accommodations allowed without disability documentation: supportive back brace that does not impede required movement or interfere with infection control policies, hearing aids, glasses and/or contacts.
- Disability accommodations will require the approval of the Director of Disability Services in conjunction with the program director and state agencies if applicable. In order to provide as much time possible to discuss potential reasonable accommodations and arrange for their implementation, individuals who believe they will need an accommodation are asked to contact NTC's Disability Services at least three weeks prior to the start of a course. If you have a documented disability and would like to request accommodations please complete an accommodations application form on the NTC Disability Services website by visiting www.ntc.edu/disability-services. Disability documentation must be submitted to Disability Services that is provided by a licensed professional qualified in the appropriate specialty area. For questions on the accommodation process or assistance with completing the online form, please contact Disability Services at 715.803.1469, TTY 1-800-947-3529 or Relay 711

Clinical Course Evaluation

Performance in clinical is evaluated according to the clinical course syllabus requirements located at the related Canvas website. Clinical course grades are comprised of completed competencies, checklists, daily assignments, responsibility points and radiographer/clinical instructor evaluations. A formal student/instructor conference may be called by the student or instructor at any time during the clinical course to discuss progress or other issues related to clinical success.

Semester evaluations are provided by the faculty and staff at the assigned clinical area. Students must have an averaged 80% or better on these evaluations to pass the clinical course regardless of scores on competencies or checklists. All assignments and clinical hours must be completed by the final course date or student will receive a failing grade and will not progress to the next clinical course.

Students failing or dropping 526-149 Radiographic Procedures 1, or 526-191 Radiographic Procedures 2 <u>prior</u> to week 13 of the semester, will not be allowed in related clinical assignments due to linked competencies. The learner will not have the basic skills to complete the clinical assignments. The learner may elect to withdraw from the clinical course or receive a failing grade.

The Evaluation Process

On the NTC Campus

- 1. The anatomy and positioning is covered in the didactic class. 526-149 or 526-191. Each student completes a written assessment on the content.
- 2. The student successfully completes return demonstrations on the radiographic positions in the lab section of courses 526-149 or 526-191 using the Competency Form. The student continues demonstrations until successful. See course syllabus for details.

Note: Exams cannot be tested out on in clinical until AFTER the student has proven competency in the classroom at NTC lab.

In the Clinical Class

1. Radiographic Exam Evaluation

The student practices examinations under the supervision of an R.T. When the student feels ready to demonstrate competency, they work with the clinical instructor to select a patient for a radiographic procedure specified in the Course syllabus and request that the clinical instructor evaluate them as they complete the examination. The student is required to perform the examinations with a mastery level of 90% using the Competency Form. Students not meeting the 90% requirement will repeat the procedure. Taking over 2 attempts to complete competencies will lose responsibility points as well as require a remediation Learning Plan with the clinical coordinator. (See Learning Plans)

2. Image Evaluation

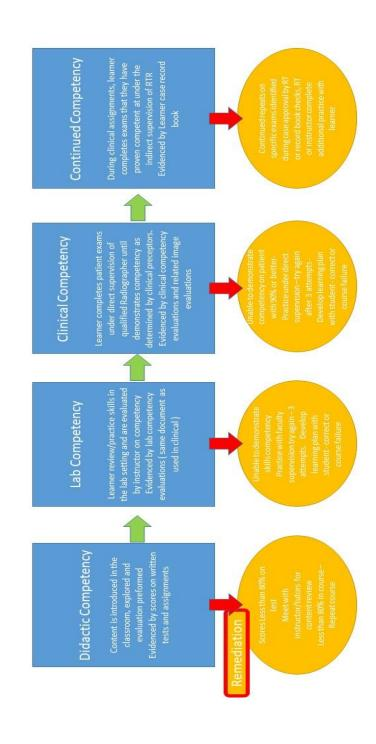
Upon completing the exam, the student makes an appointment through the Wausau Hospital NTC office or faculty site travel schedule to complete an Image evaluation of the study. NTC staff will review the radiographic properties that went into the construction of the images. See Oral Evaluation forms for content covered. Check the syllabus for each clinical course to determine how many oral image evaluations are required for each semester.

3. Each graded competency form is calculated by weighting 50% of the grade on the radiographic evaluation and 50% on the image evaluation.

Clinical Education Competency Evaluation Guidelines

Evaluation of the students' performance is based upon achievement of objectives indicated in each of the Radiologic Clinical Education courses. The performance criteria listed on Competency Form is used in assessing the student's ability to perform radiographic examinations in the lab and in the clinical setting. See Competency Form.

Steps to Competency in Radiography



Wausau, Wisconsin - Radiography Program

Clinical Competency Eval	= : : =		%
Student:		aluator:	
Date:	Exam time (long form only)	Exam	
(92 possible points) - <i>Dire</i>	ections for completing form on reverse side.		
4 3 2 1 0 n/a	a	Views:	
	1. Evaluation of Requisition (1	0 points)	
	_ *a. Confirm patient's identity		
	_ b. Review exam requisition for a	accuracy	
	_ c. Obtain pertinent medical hist	ory	
	d. Document required informat	ion in patient's EMR, RIS, HIS (if applicable),	
	2. Physical Facilities Readiness	(13 points)	Comments
	_ a. Tube placement		
	_ b. Plates/cassettes ready & in re	oom/bucky	
	c. Panel ready prior to each exp	osure	
	_ d. Aprons/shields/accessory eq	uipment ready	
	e. Clean/disinfect equipment &	dispose of contaminated items to prep for next exam	
	f. Practice standard & environm	ental precautions when dealing with patients having	
	communicable diseases – (har	ndling sharps and body fluids)	
	3. Patient-Technologist Relations	ship (14 points)	
	_	ermine if help, equipment or exam modification is	
	needed (immobilization dev	ices, emergency care, casts, pathology)	
	b. Greet the patient/introduction	on (communicate delays and post exam instructions)	
	c. Give directions and evaluate	patient's ability to understand and comply with exam	
	_ d. Provide for patient safety, co	mfort and modesty	
	e. Have a confident approach		
	f. Use patient transfer devices a	s needed & assume responsibility of medical equip.	
	g. Explain & confirm patient's p	reparation and attire (opaque articles removed)	
	4. Positioning Skills (17 points)	•	
	*a. Knows routine		
	b. Positions completed in good	time	
	c. Position patient to demonstra	ate desired anatomy using anatomical landmarks	
	d. Evaluate images for diagnost	ic quality for any repeats/artifacts	
	e. Proper centering		
	f. Sequence of images/imaging	procedures	
	g. Explain breathing instructions	s prior to making exposure	
	5. Equipment/Technique Manipo	ulation (24 noints)	
	a. Select equipment and access		
		nd correct for repeats (exposure indicator values)	
	c. Utilize technique charts, or a		
	d. Select proper AEC if used and		
	e. Proper distance, OID, focal sp		
	f. Restrict beam to area of inter	_	
		ad markers/annotations along with post-processing	
	_	t utilizing proper body mechanics	
	6. Radiation Safety (11 points)		
	*a. Verify pregnancy and take ap	propriate action	
	b. Evaluate and use Pb shielding	• •	
	c. Minimize staff exposure by us		
	d. Prevent unnecessary persons		
	e. Doors closed		
	-	repeat) *All repeats need to be directly supervised- see I	back
	g. Wear personnel monitoring of		ouen.
	7. Overall Handling (3 points)		
Please check one: This student demons	strates competency in this exam.	This student needs more practice and the competency	should be repeated.
			so repeated.
Student Signature	Date	Evaluator Signature	 Date

EVALUATOR: Any registered Radiographer for 2+ years can do non-graded/short form competencies

Instructions:

- A score of 90% is needed in order to pass the competency. Please forward failed forms to NTC faculty via courier or sealed envelope.
- The score of the first attempt will be averaged with the image evaluation component for the exam grade
- AEC's/phototimers can be used if student estimates a mAs value in advance of exposing
- 1 point is lost for each repeat. If there are no repeats, the students gets all the points here.
- Check N/A if area does not apply-remove these points from the total in these cases

Additional instructions for:

Short forms/NON-graded competency Long forms/Graded competency

Use this same form and the student

either passes or fails. You need not

* - starred areas must be done, otherwise a student

check any boxes throughout. Just place

a check in the bottom area whether or not

the student needs more practice.

Check boxes under each area that applies.

* - starred areas must be done, otherwise a student

fails the exam with a maximum score of

85%. The student must repeat on another patient.


Direct supervision: Qualified Radiographer

- o Reviews the procedure in relation to the student's achievement
- o Evaluates the condition of the patient in relation to the student's knowledge
- Is physically present during the conduct of the procedure
- Reviews and approves the procedure and images
- In-direct supervision: Technologist is "immediately available" for student with procedures the student has achieved competency in.
- Immediately Available is defined as within physical calling distance (not via phone or intercom)
- All repeats, portables, mobile fluoroscopy and OR work done by students must be under direct supervision
- ALARA is practiced
 - Students are expected to utilize personal shielding during all fluoroscopy and mobile exams
 - Students may not hold patients or image receptors during an exposure
 - Students may not perform procedures on known pregnant patients They may assist the Qualified Radiographers



Clinical Competency Image Evaluation-Second Year

Student:			Exam:	
1.	Image Anatomy Identificati	on (20 points)	Evaluator Comments below:	
1.	a. Name bones & boney stru		Evaluator Comments below.	
	b. Soft tissue structures	uctures (art. Ivailles)		
	c. Related pathology			
	d. Artifacts			
	e. Bone classification/growth	th (if extremity)		
2.	Positioning/ Alignment	(20 points)		
	a. Part position			
	b. Centering/angles			
	c. Exam procedure/prep			
	d. Contrast Media use (if ap	p.)		
	e. Evaluation criteria for pa	ssing		
	f. Ways to improve position	ning		
3.	Equipment Used (17 poi	nts)		
	a. Screens/imaging plate			
	b. Grids/bucky factors			
	c. Processing/HD curve			
	d. SID/OID			
	e. Filtration			
	f. CR/PACS			
	g. other			
4.	Technique Manipulation	(18 points)		
	a. Exposure factors			
	b. Contrast/brightness-expo	sure		
	c. Scatter reduction			
	d. Recorded detail			
	e. S-value w/CR			
	f. Ways to improve film			
5.	Film Identification (5 points)	nts)		
	a. Proper marking/ID			
	b. Proper hanging protocols			
6.	Radiation Protection a. Patient protection	(10 points)		
	a. Patient protectionb. staff protection			
	c. Room/equipment design			
	d. Radiation monitoring			
	e. Radiation biology			
7.	Image Production Physics	(10 points)		
	a. Tube components	(· F · · · · · /		
	b. X-ray production			
	c. X-ray interactions			
	d. EM spectrum/other			
Clinical I	nstructor Signature	Date S	tudent Signature	Date



	Clinical Evaluation Form from Technologists/Cl's			
D: " .				
Directions to e	evaluator: Circle the box/o	r between that best repre	sents where you think the	student falls and tally %
0			0.11	
Student Name			Site:	
	10	9	8	6
Responsibility	This student is ready & on time, if not earlier to clinical. He/she tests out on exams & checklists on a regular basis and w orks tow ards next semester. This student is alw ays w here they're supposed to be w ithin the department or rotation. If needed elsew here to help out or stay to finish a case, he/she is ready & w illing.	This student is on-time for their assignment. He/she tests out in a timely manner. He/she is in their assigned area and will help out in another when asked.	This student is not alw ays ready to start an exam at shift start. He/she does leave the assigned area from time to time. This student tests out on exams, but it seems they are not sure of w hat is due.	This student is not ready at the beginning of shifts. Most times, we don't know where this student is or they're in another area. This person is behind in testing out either due to absence or procrastination. When this student does want to test out or do a checklist, it is usually at semster end and we may be busy.
	8	7	6	4
Imaging Procedures	Of the exams this student has learned, they knows our routines by heart. He/she is w orking on learning routines for new exams and positions the patients accurately w ithout hesitancy. This student knows w here to find supplies and/or accessories.	This student is working on memorizing our routines for what he/she has learned in class. This student needs a little guidance on how to position the patients. He/she knows where the basic supplies are stored.	This student struggles with routines for learned exams. This student's positioning is accurate about 1/2 the time. He/she knows where the supplies are, but isn't always prepared.	This student fails to recall our routines for exams. We are often w alking in and correcting this student's positioning. He/she doesn't remember w here accessories are, nor w hen needed.
		_		
	6	5	4	2
Equipment and Technique	This student handles the equipment in all the rooms like a technologist and sets the proper technique without any assistance.	He/she manipulates the equipment with some hesitancy, but tries to figure it out on his/her own. He/she is trying their hand at setting techniques, with some success.	Certain types of equipment seem to challenge this student. He/she tries to set his/her own technique, but after a w hile, w e step in and help.	This student has a hard time working the equipment in a basic room, let alone moving the equipment in more advanced rooms. He/she is constantly asking what technique should be set
	10	9	8	6
Quality of Work	This student's skills are above the average student. They produce passable images most of the time and if they do have to repeat one-they recognize the correction needed, rarely making mistakes twice. He/she w orks at a good pace and usually has the room set up prior and the request filled out properly after. This student completes views in the best order and his/her markers are at least partially visible on the finished image.	This student's skills are where they should be at this point. A lot of exams they have learned and practiced are of good quality-with few repeats. They can repeat a supervised image with little direction and do not make the same mistakes. The process of room prep, deciding which view to do first and getting the request completed, takes longer than it would a tech. The student's markers are in collimated border about 1/2 the time.	This student's skills are slightly below where they should be. He/she needs a lot of correction to avoid repeats. When he/she does mark views, often it is not visable on the image. This student is inefficient when getting the room ready, completing paperwork and completing the exam.	This student's skills are below where they should be. Most images this student positions for need correction or they would be repeated. Student does not recognize mistakes and staff needs to step in frequently on exams. He/she doesn't have the room ready prior and takes a long time-even for simple exams. Markers are forgotten and paperwork is either filled out incorrectly or left incomplete. This student has not gained our trust.
	8	7	6	4
Interaction with patients	Patients feel at ease with this student. He/she confidently talks with patients and makes sure they understand what's going on and that they're comfortable.	This student is interacting well with patients. She/he is a little hesitant in explaining exams, but does make an effort to cover the patient with a blanket and provide patient care.	Student is finally starting to feel comfortable w orking w ith the patients. He/She is getting better at explaining exams and keeping the patients comfortable.	This student is insecure in patient care skills. She/he forgets about the patient's comfort a lot of the time and is short or does not speak with them. Student seems frustrated at times.

	6	5	4	2
	The staff, including other areas			
	and other students, works well	Student is getting to know the		
	, ,	5 5		
	with him/her. He/she respects	technologists he/she is shadow ing	Student is finally starting to feel	The staff is hesitant to engage this
Technologist	everybody. They rarely say	and the technologists are glad to	comfortable with the staff around	student in conversation because
and Peer	anything negative about	share information with this	here. He/She engages in	sometimes, they can be tactless
	, , ,		0 0	
Rapport	anyone/thing.	student.	conversation with staff a little.	and defensive.
	14	13	12	10
	14	13	12	
				Regardless of warnings, student
	Student is neatly & appropriately			is consistently unprepared for
	dressed for clinical (including			clinical w ithout markers or in
	badges & footw ear). He/she	Student is dressed appropriately	Student is wearing medical attire,	proper attire. They may be sent
	=		,	
	always displays a positive attitude	for radiography. When he/she	but not alw ays the utmost in	home for badges. He/she doesn't
	and communicates at a	does communicate, it seems	professional. They occasionally	seem to respect the hospital staff
	professional level to all hospital	positive and the language is	forget markers and w hen he/she	and frequently responds
Drefessionalism	· ·	, , ,	does interact with staff, it is short.	inappropriately.
Professionalism	staff, not just x-ray.	appropriate for the setting.	does interact with starr, it is short.	парргорпатету.
	10	9	8	6
	Student moves patients properly		Student eventually transports	
	and efficiently. He/she asks for		patients, but w ith a lot of	This student can't be trusted right
	help when its needed. On his/her	Student moves patients properly,	guidance. This student sometimes	now to move patients safely.
	own remembers to don gloves and		needs to be reminded to wash	He/she doesn't know his/her limits
	•			
	w ash hands-even equipment	washes hands and puts on gloves	hands or glove up. Seems to have	and rarely washes hands or
	w hen appropriate. He/she shields	w ith a tech's guidance. He/she	a hard time determining when to	w ears gloves, despite reminders.
	and asks about pregnancy without	shields on own about 1/2 the time.	shield or ask about pregnancy.	He/she never shields or asks
Radiation and	, , ,			
	being told. Collimation is good for	Collimation is what you'd expect	Collimation is an issue-either its too	about pregnancy on own. Seems
Patient Safety	a student.	from a student at this point.	much or not enough.	to never consider collimation.
	8	7	6	4
	•	'	•	7
				A
	This student jumps right into		This student could be more	At times, it is difficult to get this
	exams without being asked-even	Although still timid in trying new	motivated at clinical. He/she	student to do anything at clinical.
	challenging ones. This student	things, student takes a breath and	usually needs to be asked to	This student would rather sit and
		•	1	
	w ants to practice anything he/she	gives it a try. When learning a new	participate in or perform an exam.	talk or study. When performing an
	is learning and things he/she	skill/exam, she/he is open to	This student shys aw ay from	exam or helping w ith one, any
	hasn't learned vet. Student seeks	suggestions and generally uses	difficult cases-perhaps because	suggestions for improvement are
	hasn't learned yet. Student seeks	suggestions and generally uses	difficult cases-perhaps because	suggestions for improvement are
	out positioning tips from	them. When this student is asked	constructive criticism seems to	met with frustration. Exams that
	· ·	0 ,		
	out positioning tips from	them. When this student is asked	constructive criticism seems to	met with frustration. Exams that
	out positioning tips from technologists and accepts advice for improvement. Student is like a	them. When this student is asked to do an exam, he/she gets up to do it or help out. In difficult	constructive criticism seems to discourage him/her. When this student does do well, they are	met with frustration. Exams that this student hasn't learned yet are of no interest to them. Exams
lorisinshir o	out positioning tips from technologists and accepts advice for improvement. Student is like a sponge-eager to learn & perform	them. When this student is asked to do an exam, he/she gets up to do it or help out. In difficult situations, this student appears to	constructive criticism seems to discourage him/her. When this student does do well, they are more interested/productive	met with frustration. Exams that this student hasn't learned yet are of no interest to them. Exams he/she has tested out on already
Initiative	out positioning tips from technologists and accepts advice for improvement. Student is like a	them. When this student is asked to do an exam, he/she gets up to do it or help out. In difficult	constructive criticism seems to discourage him/her. When this student does do well, they are	met with frustration. Exams that this student hasn't learned yet are of no interest to them. Exams
Initiative	out positioning tips from technologists and accepts advice for improvement. Student is like a sponge-eager to learn & perform	them. When this student is asked to do an exam, he/she gets up to do it or help out. In difficult situations, this student appears to	constructive criticism seems to discourage him/her. When this student does do well, they are more interested/productive	met with frustration. Exams that this student hasn't learned yet are of no interest to them. Exams he/she has tested out on already
Initiative	out positioning tips from technologists and accepts advice for improvement. Student is like a sponge-eager to learn & perform	them. When this student is asked to do an exam, he/she gets up to do it or help out. In difficult situations, this student appears to	constructive criticism seems to discourage him/her. When this student does do well, they are more interested/productive	met with frustration. Exams that this student hasn't learned yet are of no interest to them. Exams he/she has tested out on already
Initiative	out positioning tips from technologists and accepts advice for improvement. Student is like a sponge-eager to learn & perform the exams independently.	them. When this student is asked to do an exam, he/she gets up to do it or help out. In difficult situations, this student appears to keep his/her cool most of the time.	constructive criticism seems to discourage him/her. When this student does do well, they are more interested/productive afterwards.	met with frustration. Exams that this student hasn't learned yet are of no interest to them. Exams he/she has tested out on already are also of no use.
Initiative	out positioning tips from technologists and accepts advice for improvement. Student is like a sponge-eager to learn & perform the exams independently.	them. When this student is asked to do an exam, he/she gets up to do it or help out. In difficult situations, this student appears to keep his/her cool most of the time.	constructive criticism seems to discourage him/her. When this student does do well, they are more interested/productive afterwards.	met with frustration. Exams that this student hasn't learned yet are of no interest to them. Exams he/she has tested out on already are also of no use.
Initiative	out positioning tips from technologists and accepts advice for improvement. Student is like a sponge-eager to learn & perform the exams independently. 6 This student keeps their cool in all	them. When this student is asked to do an exam, he/she gets up to do it or help out. In difficult situations, this student appears to keep his/her cool most of the time. 5	constructive criticism seems to discourage him/her. When this student does do well, they are more interested/productive afterwards.	met with frustration. Exams that this student hasn't learned yet are of no interest to them. Exams he/she has tested out on already are also of no use.
Initiative	out positioning tips from technologists and accepts advice for improvement. Student is like a sponge-eager to learn & perform the exams independently. 6 This student keeps their cool in all changing exam situations. They	them. When this student is asked to do an exam, he/she gets up to do it or help out. In difficult situations, this student appears to keep his/her cool most of the time. 5 In most cases, this student remains calm & level-headed	constructive criticism seems to discourage him/her. When this student does do well, they are more interested/productive afterwards. 4 This student needs to work on his/her composure and cannot	met with frustration. Exams that this student hasn't learned yet are of no interest to them. Exams he/she has tested out on already are also of no use. 2 When exam conditions such as patient health, equipment or
Initiative	out positioning tips from technologists and accepts advice for improvement. Student is like a sponge-eager to learn & perform the exams independently. 6 This student keeps their cool in all	them. When this student is asked to do an exam, he/she gets up to do it or help out. In difficult situations, this student appears to keep his/her cool most of the time. 5	constructive criticism seems to discourage him/her. When this student does do well, they are more interested/productive afterwards.	met with frustration. Exams that this student hasn't learned yet are of no interest to them. Exams he/she has tested out on already are also of no use. 2 When exam conditions such as patient health, equipment or
Initiative	out positioning tips from technologists and accepts advice for improvement. Student is like a sponge-eager to learn & perform the exams independently. 6 This student keeps their cool in all changing exam situations. They portray confidence, even when	them. When this student is asked to do an exam, he/she gets up to do it or help out. In difficult situations, this student appears to keep his/her cool most of the time. 5 In most cases, this student remains calm & level-headed when exam conditions change.	constructive criticism seems to discourage him/her. When this student does do well, they are more interested/productive afterwards. 4 This student needs to work on his/her composure and cannot adapt to changing conditions. They	met with frustration. Exams that this student hasn't learned yet are of no interest to them. Exams he/she has tested out on already are also of no use. 2 When exam conditions such as patient health, equipment or protocols change, this student
Initiative	out positioning tips from technologists and accepts advice for improvement. Student is like a sponge-eager to learn & perform the exams independently. 6 This student keeps their cool in all changing exam situations. They portray confidence, even when things may go wrong, exam	them. When this student is asked to do an exam, he/she gets up to do it or help out. In difficult situations, this student appears to keep his/her cool most of the time. 5 In most cases, this student remains calm & level-headed when exam conditions change. They can make minor adaptations	constructive criticism seems to discourage him/her. When this student does do well, they are more interested/productive afterwards. 4 This student needs to work on his/her composure and cannot adapt to changing conditions. They are by the book and for patients	met with frustration. Exams that this student hasn't learned yet are of no interest to them. Exams he/she has tested out on already are also of no use. 2 When exam conditions such as patient health, equipment or protocols change, this student freezes up. He/she may display
Initiative	out positioning tips from technologists and accepts advice for improvement. Student is like a sponge-eager to learn & perform the exams independently. 6 This student keeps their cool in all changing exam situations. They portray confidence, even when things may go w rong, exam protocols change or equipment	them. When this student is asked to do an exam, he/she gets up to do it or help out. In difficult situations, this student appears to keep his/her cool most of the time. 5 In most cases, this student remains calm & level-headed when exam conditions change. They can make minor adaptations to the routine to meet patient	constructive criticism seems to discourage him/her. When this student does do well, they are more interested/productive afterwards. 4 This student needs to work on his/her composure and cannot adapt to changing conditions. They are by the book and for patients with multiple exams, they would	met with frustration. Exams that this student hasn't learned yet are of no interest to them. Exams he/she has tested out on already are also of no use. 2 When exam conditions such as patient health, equipment or protocols change, this student freezes up. He/she may display fight or flight responses when
Initiative	out positioning tips from technologists and accepts advice for improvement. Student is like a sponge-eager to learn & perform the exams independently. 6 This student keeps their cool in all changing exam situations. They portray confidence, even when things may go w rong, exam protocols change or equipment malfunctions. This student is	them. When this student is asked to do an exam, he/she gets up to do it or help out. In difficult situations, this student appears to keep his/her cool most of the time. 5 In most cases, this student remains calm & level-headed when exam conditions change. They can make minor adaptations to the routine to meet patient needs. They recognize the need	constructive criticism seems to discourage him/her. When this student does do well, they are more interested/productive afterwards. 4 This student needs to work on his/her composure and cannot adapt to changing conditions. They are by the book and for patients with multiple exams, they would not think to complete all of the APs	met with frustration. Exams that this student hasn't learned yet are of no interest to them. Exams he/she has tested out on already are also of no use. 2 When exam conditions such as patient health, equipment or protocols change, this student freezes up. He/she may display fight or flight responses when things don't go as planned. In
	out positioning tips from technologists and accepts advice for improvement. Student is like a sponge-eager to learn & perform the exams independently. 6 This student keeps their cool in all changing exam situations. They portray confidence, even when things may go w rong, exam protocols change or equipment	them. When this student is asked to do an exam, he/she gets up to do it or help out. In difficult situations, this student appears to keep his/her cool most of the time. 5 In most cases, this student remains calm & level-headed when exam conditions change. They can make minor adaptations to the routine to meet patient	constructive criticism seems to discourage him/her. When this student does do well, they are more interested/productive afterwards. 4 This student needs to work on his/her composure and cannot adapt to changing conditions. They are by the book and for patients with multiple exams, they would	met with frustration. Exams that this student hasn't learned yet are of no interest to them. Exams he/she has tested out on already are also of no use. 2 When exam conditions such as patient health, equipment or protocols change, this student freezes up. He/she may display fight or flight responses when
Initiative	out positioning tips from technologists and accepts advice for improvement. Student is like a sponge-eager to learn & perform the exams independently. 6 This student keeps their cool in all changing exam situations. They portray confidence, even when things may go wrong, exam protocols change or equipment malfunctions. This student is adaptable and able to think	them. When this student is asked to do an exam, he/she gets up to do it or help out. In difficult situations, this student appears to keep his/her cool most of the time. 5 In most cases, this student remains calm & level-headed when exam conditions change. They can make minor adaptations to the routine to meet patient needs. They recognize the need for help or additional equipment	constructive criticism seems to discourage him/her. When this student does do well, they are more interested/productive afterwards. 4 This student needs to work on his/her composure and cannot adapt to changing conditions. They are by the book and for patients with multiple exams, they would not think to complete all of the APs first for patient comfort and	met with frustration. Exams that this student hasn't learned yet are of no interest to them. Exams he/she has tested out on already are also of no use. 2 When exam conditions such as patient health, equipment or protocols change, this student freezes up. He/she may display fight or flight responses w hen things don't go as planned. In general, this student has not
Composure &	out positioning tips from technologists and accepts advice for improvement. Student is like a sponge-eager to learn & perform the exams independently. 6 This student keeps their cool in all changing exam situations. They portray confidence, even when things may go w rong, exam protocols change or equipment malfunctions. This student is adaptable and able to think critically under pressure w hile still	them. When this student is asked to do an exam, he/she gets up to do it or help out. In difficult situations, this student appears to keep his/her cool most of the time. 5 In most cases, this student remains calm & level-headed when exam conditions change. They can make minor adaptations to the routine to meet patient needs. They recognize the need for help or additional equipment even if they do not know what to	constructive criticism seems to discourage him/her. When this student does do well, they are more interested/productive afterwards. 4 This student needs to work on his/her composure and cannot adapt to changing conditions. They are by the book and for patients with multiple exams, they would not think to complete all of the APs first for patient comfort and effeciency. They are aware of	met with frustration. Exams that this student hasn't learned yet are of no interest to them. Exams he/she has tested out on already are also of no use. 2 When exam conditions such as patient health, equipment or protocols change, this student freezes up. He/she may display fight or flight responses w hen things don't go as planned. In general, this student has not shown adaptability and needs full
Composure & Adaptability	out positioning tips from technologists and accepts advice for improvement. Student is like a sponge-eager to learn & perform the exams independently. 6 This student keeps their cool in all changing exam situations. They portray confidence, even when things may go w rong, exam protocols change or equipment malfunctions. This student is adaptable and able to think critically under pressure w hile still w orking efficiently.	them. When this student is asked to do an exam, he/she gets up to do it or help out. In difficult situations, this student appears to keep his/her cool most of the time. 5 In most cases, this student remains calm & level-headed when exam conditions change. They can make minor adaptations to the routine to meet patient needs. They recognize the need for help or additional equipment even if they do not know what to do to fix the situation.	constructive criticism seems to discourage him/her. When this student does do well, they are more interested/productive afterwards. 4 This student needs to work on his/her composure and cannot adapt to changing conditions. They are by the book and for patients with multiple exams, they would not think to complete all of the APs first for patient comfort and effeciency. They are aware of this and are working to improve.	met with frustration. Exams that this student hasn't learned yet are of no interest to them. Exams he/she has tested out on already are also of no use. 2 When exam conditions such as patient health, equipment or protocols change, this student freezes up. He/she may display fight or flight responses w hen things don't go as planned. In general, this student has not
Composure & Adaptability	out positioning tips from technologists and accepts advice for improvement. Student is like a sponge-eager to learn & perform the exams independently. 6 This student keeps their cool in all changing exam situations. They portray confidence, even when things may go w rong, exam protocols change or equipment malfunctions. This student is adaptable and able to think critically under pressure w hile still w orking efficiently.	them. When this student is asked to do an exam, he/she gets up to do it or help out. In difficult situations, this student appears to keep his/her cool most of the time. 5 In most cases, this student remains calm & level-headed when exam conditions change. They can make minor adaptations to the routine to meet patient needs. They recognize the need for help or additional equipment even if they do not know what to	constructive criticism seems to discourage him/her. When this student does do well, they are more interested/productive afterwards. 4 This student needs to work on his/her composure and cannot adapt to changing conditions. They are by the book and for patients with multiple exams, they would not think to complete all of the APs first for patient comfort and effeciency. They are aware of this and are working to improve.	met with frustration. Exams that this student hasn't learned yet are of no interest to them. Exams he/she has tested out on already are also of no use. 2 When exam conditions such as patient health, equipment or protocols change, this student freezes up. He/she may display fight or flight responses when things don't go as planned. In general, this student has not shown adaptability and needs full
Composure & Adaptability	out positioning tips from technologists and accepts advice for improvement. Student is like a sponge-eager to learn & perform the exams independently. 6 This student keeps their cool in all changing exam situations. They portray confidence, even when things may go w rong, exam protocols change or equipment malfunctions. This student is adaptable and able to think critically under pressure w hile still w orking efficiently.	them. When this student is asked to do an exam, he/she gets up to do it or help out. In difficult situations, this student appears to keep his/her cool most of the time. 5 In most cases, this student remains calm & level-headed when exam conditions change. They can make minor adaptations to the routine to meet patient needs. They recognize the need for help or additional equipment even if they do not know what to do to fix the situation.	constructive criticism seems to discourage him/her. When this student does do well, they are more interested/productive afterwards. 4 This student needs to work on his/her composure and cannot adapt to changing conditions. They are by the book and for patients with multiple exams, they would not think to complete all of the APs first for patient comfort and effeciency. They are aware of this and are working to improve.	met with frustration. Exams that this student hasn't learned yet are of no interest to them. Exams he/she has tested out on already are also of no use. 2 When exam conditions such as patient health, equipment or protocols change, this student freezes up. He/she may display fight or flight responses when things don't go as planned. In general, this student has not shown adaptability and needs full
Composure & Adaptability	out positioning tips from technologists and accepts advice for improvement. Student is like a sponge-eager to learn & perform the exams independently. 6 This student keeps their cool in all changing exam situations. They portray confidence, even when things may go w rong, exam protocols change or equipment malfunctions. This student is adaptable and able to think critically under pressure w hile still w orking efficiently.	them. When this student is asked to do an exam, he/she gets up to do it or help out. In difficult situations, this student appears to keep his/her cool most of the time. 5 In most cases, this student remains calm & level-headed when exam conditions change. They can make minor adaptations to the routine to meet patient needs. They recognize the need for help or additional equipment even if they do not know what to do to fix the situation.	constructive criticism seems to discourage him/her. When this student does do well, they are more interested/productive afterwards. 4 This student needs to work on his/her composure and cannot adapt to changing conditions. They are by the book and for patients with multiple exams, they would not think to complete all of the APs first for patient comfort and effeciency. They are aware of this and are working to improve.	met with frustration. Exams that this student hasn't learned yet are of no interest to them. Exams he/she has tested out on already are also of no use. 2 When exam conditions such as patient health, equipment or protocols change, this student freezes up. He/she may display fight or flight responses when things don't go as planned. In general, this student has not shown adaptability and needs full
Composure & Adaptability	out positioning tips from technologists and accepts advice for improvement. Student is like a sponge-eager to learn & perform the exams independently. 6 This student keeps their cool in all changing exam situations. They portray confidence, even when things may go w rong, exam protocols change or equipment malfunctions. This student is adaptable and able to think critically under pressure w hile still w orking efficiently.	them. When this student is asked to do an exam, he/she gets up to do it or help out. In difficult situations, this student appears to keep his/her cool most of the time. 5 In most cases, this student remains calm & level-headed when exam conditions change. They can make minor adaptations to the routine to meet patient needs. They recognize the need for help or additional equipment even if they do not know what to do to fix the situation.	constructive criticism seems to discourage him/her. When this student does do well, they are more interested/productive afterwards. 4 This student needs to work on his/her composure and cannot adapt to changing conditions. They are by the book and for patients with multiple exams, they would not think to complete all of the APs first for patient comfort and effeciency. They are aware of this and are working to improve.	met with frustration. Exams that this student hasn't learned yet are of no interest to them. Exams he/she has tested out on already are also of no use. 2 When exam conditions such as patient health, equipment or protocols change, this student freezes up. He/she may display fight or flight responses w hen things don't go as planned. In general, this student has not shown adaptability and needs full
Composure & Adaptability	out positioning tips from technologists and accepts advice for improvement. Student is like a sponge-eager to learn & perform the exams independently. 6 This student keeps their cool in all changing exam situations. They portray confidence, even when things may go w rong, exam protocols change or equipment malfunctions. This student is adaptable and able to think critically under pressure w hile still w orking efficiently.	them. When this student is asked to do an exam, he/she gets up to do it or help out. In difficult situations, this student appears to keep his/her cool most of the time. 5 In most cases, this student remains calm & level-headed when exam conditions change. They can make minor adaptations to the routine to meet patient needs. They recognize the need for help or additional equipment even if they do not know what to do to fix the situation.	constructive criticism seems to discourage him/her. When this student does do well, they are more interested/productive afterwards. 4 This student needs to work on his/her composure and cannot adapt to changing conditions. They are by the book and for patients with multiple exams, they would not think to complete all of the APs first for patient comfort and effeciency. They are aware of this and are working to improve.	met with frustration. Exams that this student hasn't learned yet are of no interest to them. Exams he/she has tested out on already are also of no use. 2 When exam conditions such as patient health, equipment or protocols change, this student freezes up. He/she may display fight or flight responses when things don't go as planned. In general, this student has not shown adaptability and needs full
Composure & Adaptability	out positioning tips from technologists and accepts advice for improvement. Student is like a sponge-eager to learn & perform the exams independently. 6 This student keeps their cool in all changing exam situations. They portray confidence, even when things may go w rong, exam protocols change or equipment malfunctions. This student is adaptable and able to think critically under pressure w hile still w orking efficiently.	them. When this student is asked to do an exam, he/she gets up to do it or help out. In difficult situations, this student appears to keep his/her cool most of the time. 5 In most cases, this student remains calm & level-headed when exam conditions change. They can make minor adaptations to the routine to meet patient needs. They recognize the need for help or additional equipment even if they do not know what to do to fix the situation.	constructive criticism seems to discourage him/her. When this student does do well, they are more interested/productive afterwards. 4 This student needs to work on his/her composure and cannot adapt to changing conditions. They are by the book and for patients with multiple exams, they would not think to complete all of the APs first for patient comfort and effeciency. They are aware of this and are working to improve.	met with frustration. Exams that this student hasn't learned yet are of no interest to them. Exams he/she has tested out on already are also of no use. 2 When exam conditions such as patient health, equipment or protocols change, this student freezes up. He/she may display fight or flight responses when things don't go as planned. In general, this student has not shown adaptability and needs full
Composure & Adaptability	out positioning tips from technologists and accepts advice for improvement. Student is like a sponge-eager to learn & perform the exams independently. 6 This student keeps their cool in all changing exam situations. They portray confidence, even when things may go w rong, exam protocols change or equipment malfunctions. This student is adaptable and able to think critically under pressure w hile still w orking efficiently.	them. When this student is asked to do an exam, he/she gets up to do it or help out. In difficult situations, this student appears to keep his/her cool most of the time. 5 In most cases, this student remains calm & level-headed when exam conditions change. They can make minor adaptations to the routine to meet patient needs. They recognize the need for help or additional equipment even if they do not know what to do to fix the situation.	constructive criticism seems to discourage him/her. When this student does do well, they are more interested/productive afterwards. 4 This student needs to work on his/her composure and cannot adapt to changing conditions. They are by the book and for patients with multiple exams, they would not think to complete all of the APs first for patient comfort and effeciency. They are aware of this and are working to improve.	met with frustration. Exams that this student hasn't learned yet are of no interest to them. Exams he/she has tested out on already are also of no use. 2 When exam conditions such as patient health, equipment or protocols change, this student freezes up. He/she may display fight or flight responses when things don't go as planned. In general, this student has not shown adaptability and needs full
Composure & Adaptability	out positioning tips from technologists and accepts advice for improvement. Student is like a sponge-eager to learn & perform the exams independently. 6 This student keeps their cool in all changing exam situations. They portray confidence, even when things may go w rong, exam protocols change or equipment malfunctions. This student is adaptable and able to think critically under pressure w hile still w orking efficiently.	them. When this student is asked to do an exam, he/she gets up to do it or help out. In difficult situations, this student appears to keep his/her cool most of the time. 5 In most cases, this student remains calm & level-headed when exam conditions change. They can make minor adaptations to the routine to meet patient needs. They recognize the need for help or additional equipment even if they do not know what to do to fix the situation.	constructive criticism seems to discourage him/her. When this student does do well, they are more interested/productive afterwards. 4 This student needs to work on his/her composure and cannot adapt to changing conditions. They are by the book and for patients with multiple exams, they would not think to complete all of the APs first for patient comfort and effeciency. They are aware of this and are working to improve.	met with frustration. Exams that this student hasn't learned yet are of no interest to them. Exams he/she has tested out on already are also of no use. 2 When exam conditions such as patient health, equipment or protocols change, this student freezes up. He/she may display fight or flight responses when things don't go as planned. In general, this student has not shown adaptability and needs full
Composure & Adaptability	out positioning tips from technologists and accepts advice for improvement. Student is like a sponge-eager to learn & perform the exams independently. 6 This student keeps their cool in all changing exam situations. They portray confidence, even when things may go w rong, exam protocols change or equipment malfunctions. This student is adaptable and able to think critically under pressure w hile still w orking efficiently.	them. When this student is asked to do an exam, he/she gets up to do it or help out. In difficult situations, this student appears to keep his/her cool most of the time. 5 In most cases, this student remains calm & level-headed when exam conditions change. They can make minor adaptations to the routine to meet patient needs. They recognize the need for help or additional equipment even if they do not know what to do to fix the situation.	constructive criticism seems to discourage him/her. When this student does do well, they are more interested/productive afterwards. 4 This student needs to work on his/her composure and cannot adapt to changing conditions. They are by the book and for patients with multiple exams, they would not think to complete all of the APs first for patient comfort and effeciency. They are aware of this and are working to improve.	met with frustration. Exams that this student hasn't learned yet are of no interest to them. Exams he/she has tested out on already are also of no use. 2 When exam conditions such as patient health, equipment or protocols change, this student freezes up. He/she may display fight or flight responses when things don't go as planned. In general, this student has not shown adaptability and needs full
Composure & Adaptability Comments/	out positioning tips from technologists and accepts advice for improvement. Student is like a sponge-eager to learn & perform the exams independently. 6 This student keeps their cool in all changing exam situations. They portray confidence, even when things may go w rong, exam protocols change or equipment malfunctions. This student is adaptable and able to think critically under pressure w hile still w orking efficiently.	them. When this student is asked to do an exam, he/she gets up to do it or help out. In difficult situations, this student appears to keep his/her cool most of the time. 5 In most cases, this student remains calm & level-headed when exam conditions change. They can make minor adaptations to the routine to meet patient needs. They recognize the need for help or additional equipment even if they do not know what to do to fix the situation.	constructive criticism seems to discourage him/her. When this student does do well, they are more interested/productive afterwards. 4 This student needs to work on his/her composure and cannot adapt to changing conditions. They are by the book and for patients with multiple exams, they would not think to complete all of the APs first for patient comfort and effeciency. They are aware of this and are working to improve.	met with frustration. Exams that this student hasn't learned yet are of no interest to them. Exams he/she has tested out on already are also of no use. 2 When exam conditions such as patient health, equipment or protocols change, this student freezes up. He/she may display fight or flight responses when things don't go as planned. In general, this student has not shown adaptability and needs full
Composure & Adaptability Comments/	out positioning tips from technologists and accepts advice for improvement. Student is like a sponge-eager to learn & perform the exams independently. 6 This student keeps their cool in all changing exam situations. They portray confidence, even when things may go w rong, exam protocols change or equipment malfunctions. This student is adaptable and able to think critically under pressure w hile still w orking efficiently.	them. When this student is asked to do an exam, he/she gets up to do it or help out. In difficult situations, this student appears to keep his/her cool most of the time. 5 In most cases, this student remains calm & level-headed when exam conditions change. They can make minor adaptations to the routine to meet patient needs. They recognize the need for help or additional equipment even if they do not know what to do to fix the situation.	constructive criticism seems to discourage him/her. When this student does do well, they are more interested/productive afterwards. 4 This student needs to work on his/her composure and cannot adapt to changing conditions. They are by the book and for patients with multiple exams, they would not think to complete all of the APs first for patient comfort and effeciency. They are aware of this and are working to improve.	met with frustration. Exams that this student hasn't learned yet are of no interest to them. Exams he/she has tested out on already are also of no use. 2 When exam conditions such as patient health, equipment or protocols change, this student freezes up. He/she may display fight or flight responses when things don't go as planned. In general, this student has not shown adaptability and needs full
Composure & Adaptability Comments/	out positioning tips from technologists and accepts advice for improvement. Student is like a sponge-eager to learn & perform the exams independently. 6 This student keeps their cool in all changing exam situations. They portray confidence, even when things may go w rong, exam protocols change or equipment malfunctions. This student is adaptable and able to think critically under pressure w hile still w orking efficiently.	them. When this student is asked to do an exam, he/she gets up to do it or help out. In difficult situations, this student appears to keep his/her cool most of the time. 5 In most cases, this student remains calm & level-headed when exam conditions change. They can make minor adaptations to the routine to meet patient needs. They recognize the need for help or additional equipment even if they do not know what to do to fix the situation.	constructive criticism seems to discourage him/her. When this student does do well, they are more interested/productive afterwards. 4 This student needs to work on his/her composure and cannot adapt to changing conditions. They are by the book and for patients with multiple exams, they would not think to complete all of the APs first for patient comfort and effeciency. They are aware of this and are working to improve.	met with frustration. Exams that this student hasn't learned yet are of no interest to them. Exams he/she has tested out on already are also of no use. 2 When exam conditions such as patient health, equipment or protocols change, this student freezes up. He/she may display fight or flight responses when things don't go as planned. In general, this student has not shown adaptability and needs full
Composure & Adaptability Comments/	out positioning tips from technologists and accepts advice for improvement. Student is like a sponge-eager to learn & perform the exams independently. 6 This student keeps their cool in all changing exam situations. They portray confidence, even when things may go wrong, exam protocols change or equipment malfunctions. This student is adaptable and able to think critically under pressure while still w orking efficiently. What skills should I work	them. When this student is asked to do an exam, he/she gets up to do it or help out. In difficult situations, this student appears to keep his/her cool most of the time. 5 In most cases, this student remains calm & level-headed when exam conditions change. They can make minor adaptations to the routine to meet patient needs. They recognize the need for help or additional equipment even if they do not know what to do to fix the situation.	constructive criticism seems to discourage him/her. When this student does do well, they are more interested/productive afterwards. 4 This student needs to work on his/her composure and cannot adapt to changing conditions. They are by the book and for patients with multiple exams, they would not think to complete all of the APs first for patient comfort and effeciency. They are aware of this and are working to improve.	met with frustration. Exams that this student hasn't learned yet are of no interest to them. Exams he/she has tested out on already are also of no use. 2 When exam conditions such as patient health, equipment or protocols change, this student freezes up. He/she may display fight or flight responses when things don't go as planned. In general, this student has not shown adaptability and needs full
Composure & Adaptability Comments/	out positioning tips from technologists and accepts advice for improvement. Student is like a sponge-eager to learn & perform the exams independently. 6 This student keeps their cool in all changing exam situations. They portray confidence, even when things may go wrong, exam protocols change or equipment malfunctions. This student is adaptable and able to think critically under pressure while still w orking efficiently. What skills should I work	them. When this student is asked to do an exam, he/she gets up to do it or help out. In difficult situations, this student appears to keep his/her cool most of the time. 5 In most cases, this student remains calm & level-headed when exam conditions change. They can make minor adaptations to the routine to meet patient needs. They recognize the need for help or additional equipment even if they do not know what to do to fix the situation.	constructive criticism seems to discourage him/her. When this student does do well, they are more interested/productive afterwards. 4 This student needs to work on his/her composure and cannot adapt to changing conditions. They are by the book and for patients with multiple exams, they would not think to complete all of the APs first for patient comfort and effeciency. They are aware of this and are working to improve.	met with frustration. Exams that this student hasn't learned yet are of no interest to them. Exams he/she has tested out on already are also of no use. 2 When exam conditions such as patient health, equipment or protocols change, this student freezes up. He/she may display fight or flight responses when things don't go as planned. In general, this student has not shown adaptability and needs full
Composure & Adaptability Comments/ Evaluator: Student Signa	out positioning tips from technologists and accepts advice for improvement. Student is like a sponge-eager to learn & perform the exams independently. 6 This student keeps their cool in all changing exam situations. They portray confidence, even when things may go w rong, exam protocols change or equipment malfunctions. This student is adaptable and able to think critically under pressure w hile still w orking efficiently. What skills should I work	them. When this student is asked to do an exam, he/she gets up to do it or help out. In difficult situations, this student appears to keep his/her cool most of the time. 5 In most cases, this student remains calm & level-headed when exam conditions change. They can make minor adaptations to the routine to meet patient needs. They recognize the need for help or additional equipment even if they do not know what to do to fix the situation.	constructive criticism seems to discourage him/her. When this student does do well, they are more interested/productive afterwards. 4 This student needs to work on his/her composure and cannot adapt to changing conditions. They are by the book and for patients with multiple exams, they would not think to complete all of the APs first for patient comfort and effeciency. They are aware of this and are working to improve.	met with frustration. Exams that this student hasn't learned yet are of no interest to them. Exams he/she has tested out on already are also of no use. 2 When exam conditions such as patient health, equipment or protocols change, this student freezes up. He/she may display fight or flight responses when things don't go as planned. In general, this student has not shown adaptability and needs full supervision.
Composure & Adaptability Comments/ Evaluator: Student Signa	out positioning tips from technologists and accepts advice for improvement. Student is like a sponge-eager to learn & perform the exams independently. 6 This student keeps their cool in all changing exam situations. They portray confidence, even when things may go w rong, exam protocols change or equipment malfunctions. This student is adaptable and able to think critically under pressure w hile still w orking efficiently. What skills should I work	them. When this student is asked to do an exam, he/she gets up to do it or help out. In difficult situations, this student appears to keep his/her cool most of the time. 5 In most cases, this student remains calm & level-headed when exam conditions change. They can make minor adaptations to the routine to meet patient needs. They recognize the need for help or additional equipment even if they do not know what to do to fix the situation.	constructive criticism seems to discourage him/her. When this student does do well, they are more interested/productive afterwards. 4 This student needs to work on his/her composure and cannot adapt to changing conditions. They are by the book and for patients with multiple exams, they would not think to complete all of the APs first for patient comfort and effeciency. They are aware of this and are working to improve.	met with frustration. Exams that this student hasn't learned yet are of no interest to them. Exams he/she has tested out on already are also of no use. 2 When exam conditions such as patient health, equipment or protocols change, this student freezes up. He/she may display fight or flight responses when things don't go as planned. In general, this student has not shown adaptability and needs full supervision.
Composure & Adaptability Comments/ Evaluator: Student Signa	out positioning tips from technologists and accepts advice for improvement. Student is like a sponge-eager to learn & perform the exams independently. 6 This student keeps their cool in all changing exam situations. They portray confidence, even when things may go w rong, exam protocols change or equipment malfunctions. This student is adaptable and able to think critically under pressure w hile still w orking efficiently. What skills should I work	them. When this student is asked to do an exam, he/she gets up to do it or help out. In difficult situations, this student appears to keep his/her cool most of the time. 5 In most cases, this student remains calm & level-headed when exam conditions change. They can make minor adaptations to the routine to meet patient needs. They recognize the need for help or additional equipment even if they do not know what to do to fix the situation.	constructive criticism seems to discourage him/her. When this student does do well, they are more interested/productive afterwards. 4 This student needs to work on his/her composure and cannot adapt to changing conditions. They are by the book and for patients with multiple exams, they would not think to complete all of the APs first for patient comfort and effeciency. They are aware of this and are working to improve.	met with frustration. Exams that this student hasn't learned yet are of no interest to them. Exams he/she has tested out on already are also of no use. 2 When exam conditions such as patient health, equipment or protocols change, this student freezes up. He/she may display fight or flight responses when things don't go as planned. In general, this student has not shown adaptability and needs full supervision. A = ≥93.5 -A = 91.5-93.4
Composure & Adaptability	out positioning tips from technologists and accepts advice for improvement. Student is like a sponge-eager to learn & perform the exams independently. 6 This student keeps their cool in all changing exam situations. They portray confidence, even when things may go w rong, exam protocols change or equipment malfunctions. This student is adaptable and able to think critically under pressure w hile still w orking efficiently. What skills should I work	them. When this student is asked to do an exam, he/she gets up to do it or help out. In difficult situations, this student appears to keep his/her cool most of the time. 5 In most cases, this student remains calm & level-headed when exam conditions change. They can make minor adaptations to the routine to meet patient needs. They recognize the need for help or additional equipment even if they do not know what to do to fix the situation. (on to obtain a position feed with the box chosen and divided wit	constructive criticism seems to discourage him/her. When this student does do well, they are more interested/productive afterwards. 4 This student needs to work on his/her composure and cannot adapt to changing conditions. They are by the book and for patients with multiple exams, they would not think to complete all of the APs first for patient comfort and effeciency. They are aware of this and are working to improve.	met with frustration. Exams that this student hasn't learned yet are of no interest to them. Exams he/she has tested out on already are also of no use. 2 When exam conditions such as patient health, equipment or protocols change, this student freezes up. He/she may display fight or flight responses when things don't go as planned. In general, this student has not shown adaptability and needs full supervision. A = ≥93.5 -A = 91.5-93.4 B+ = 87.5-91.49 B = 83.5-87.45
Composure & Adaptability Comments/ Evaluator: Student Signa	out positioning tips from technologists and accepts advice for improvement. Student is like a sponge-eager to learn & perform the exams independently. 6 This student keeps their cool in all changing exam situations. They portray confidence, even when things may go w rong, exam protocols change or equipment malfunctions. This student is adaptable and able to think critically under pressure w hile still w orking efficiently. What skills should I work	them. When this student is asked to do an exam, he/she gets up to do it or help out. In difficult situations, this student appears to keep his/her cool most of the time. 5 In most cases, this student remains calm & level-headed when exam conditions change. They can make minor adaptations to the routine to meet patient needs. They recognize the need for help or additional equipment even if they do not know what to do to fix the situation.	constructive criticism seems to discourage him/her. When this student does do well, they are more interested/productive afterwards. 4 This student needs to work on his/her composure and cannot adapt to changing conditions. They are by the book and for patients with multiple exams, they would not think to complete all of the APs first for patient comfort and effeciency. They are aware of this and are working to improve.	met with frustration. Exams that this student hasn't learned yet are of no interest to them. Exams he/she has tested out on already are also of no use. 2 When exam conditions such as patient health, equipment or protocols change, this student freezes up. He/she may display fight or flight responses when things don't go as planned. In general, this student has not shown adaptability and needs full supervision. A = ≥93.5 -A = 91.5-93.44
Composure & Adaptability Comments/ Evaluator: Student Signa score: 86 total	out positioning tips from technologists and accepts advice for improvement. Student is like a sponge-eager to learn & perform the exams independently. 6 This student keeps their cool in all changing exam situations. They portray confidence, even when things may go w rong, exam protocols change or equipment malfunctions. This student is adaptable and able to think critically under pressure w hile still w orking efficiently. What skills should I work ture Add up the numbers associate	them. When this student is asked to do an exam, he/she gets up to do it or help out. In difficult situations, this student appears to keep his/her cool most of the time. 5 In most cases, this student remains calm & level-headed when exam conditions change. They can make minor adaptations to the routine to meet patient needs. They recognize the need for help or additional equipment even if they do not know what to do to fix the situation. (on to obtain a position feed with the box chosen and divided wit	constructive criticism seems to discourage him/her. When this student does do well, they are more interested/productive afterwards. 4 This student needs to work on his/her composure and cannot adapt to changing conditions. They are by the book and for patients with multiple exams, they would not think to complete all of the APs first for patient comfort and effeciency. They are aware of this and are working to improve. 10 Pate Date Date	met with frustration. Exams that this student hasn't learned yet are of no interest to them. Exams he/she has tested out on already are also of no use. 2 When exam conditions such as patient health, equipment or protocols change, this student freezes up. He/she may display fight or flight responses when things don't go as planned. In general, this student has not shown adaptability and needs full supervision. A = ≥93.5 -A = 91.5-93.4 B+ = 87.5-91.49 B = 83.5-87.45

Student Resources

Advising and NTC Student Resources

Program faculty and the College Advising Specialist for Health serve as student advisors. They can assist students with curriculum planning, identification of program requirements, interpretation of procedures and access to NTC student resources. Students or advisors are free to initiate a conference whenever the need arises. Learners can independently access NTC program planning via the web utilizing www.NTC.edu and the "myNTC" tab.

NTC works to provide an environment and resources to support student success. In-person, on-line and via the phone students have access to numerous staff and departments designed to make the path to their career choice easier. Check out the resources at www.NTC.edu and use the "Current Students" tab to find out more about counseling, financial aid, security, library, computer access, scholarships, child care, discounts, disability needs, fitness center, tutoring and many more services.

Faculty, students, advisors and resource teams all have access to Starfish via each enrolled Canvas course. This software allows students to schedule appointments, stay in touch and easily see if an instructor has sent kudos or raised a flag of concern on course progress. Check out the Starfish link within each canvas course.

Student E-mail

Email is NTC's official communication tool with students. Please check your NTC email often. All college and course communication will be through NTC student e-mail and Blackboard. Please use professional communication at all times.

Student Employment

Many radiography students elect to hold outside employment during the program. Attendance during classroom and clinical assignments are established for program success. It is encouraged that outside employment be flexible to accommodate student schedules. Students may be employed to perform related work in a health care environment. The student is hired by the employer on their own time. This work has no connection to the clinical education activities of the program. Due to the rigorous nature of the program, it is recommended that outside employment not exceed 15 hours/week.

Scholarships and the NTC Foundation

The NTC Foundation's scholarship program plays a vital role in providing funds that enable our students to pursue their educational goals. Numerous general and healthcare scholarships are available each year through the NTC Foundation. Some of the scholarships are specific to Radiography or health care students. Enrolled students are encouraged to submit an application each semester. Scholarship criteria varies with financial need, leadership, program etc. Additional information can be found at: www.ntc.edu/scholarships

Additional Outside Scholarships

Wisconsin Society of Radiologic Technologists (WSRT) offers an annual scholarship. See program director for details.

Health Learning Resource Lab

The HLRL located on the second floor of the Health Sciences Center is a simulation-based lab for student learning. Radiography students will have scheduled activities in the lab and have access to the computer lab if not reserved for a class. HLRL hours are posted each semester. The direct phone number is 715-803-1599.

Interprofessional Collaborative Simulation Day

During the Fall and Spring Term the Health Division as whole may come together on one day to take part in an Interprofessional Collaborative Simulation Exercise. This exercise focuses on the competencies outlined by the AAMC (Association of American Medical Colleges) which include:

- Values/Ethics for Interprofessional Practice
- Roles and Responsibilities
- Interprofessional Communication
- Teams and Teamwork

When a student's health division program is participating all students are required to take part as directed by their program director. This interprofessional exercise has been well received by past students and is recognized as an excellent learning opportunity. Students that are absent on the full day of simulation day will have make-up activates assigned.

Student Organizations

Student Clubs and Professional Organizations

Students are encouraged to become involved in student activities, and professional organizations. These activities promote development of leadership skills, increase opportunities for communication, expand interest, and professional networking. NTC offers many opportunities for student involvement.

Wisconsin Society of Radiologic Technologists is a state organization for Radiographers. Additional details located at www.wsrt.net

The American Society of Radiologic Technologists is a national professional organization for Radiographers and student radiographers. They offer student rates. Additional details located at www.asrt.org

NTC Radiography club meetings and membership is posted each semester in the Radiography Classroom.

Student Governing Association

The Student Government Association (SGA) is the voice of the students of NTC and represents the entire NTC student body (day, evening, regional campuses, IVC). The purpose of SGA is to provide students with a forum for discussing campus affairs concerning students. Find out more at www.ntc.edu/studentlife

Student Services and College Policies

Counseling Services

NTC program students will have free, unlimited access to mental health therapy and on-demand crisis counseling via a tele-therapy platform. These services, provided by **The Virtual Care Group**, provide students' access to a diverse group of licensed mental health providers who are competent in a variety of specialties. These services will be available to students 24 hours a day/7 days a week.

Students will receive an email to their student email account from The Virtual Care Group notifying them that they have access to their tele-therapy platform. Students may activate their account at the beginning of a semester so they will have the ability to immediately access care should they need it in the future.

For account access and more information visit: https://thevirtualcaregroup.com/ntc

Contact Shannon Livingston, Dean of Student Success at livingst@ntc.edu with questions.

Campus Closings due to Weather

If the main campus closes due to weather related concerns, students should sign into their Canvas course shell for lecture classes and expect to learn from home on that day during the normal lecture slot. For lab classes held at the NTC campus, content will be re-scheduled. Please look at Canvas announcements for make-up plan. Students may NOT attend clinical. If the campus closes at 5 pm, students in pm clinical rotations must leave clinical as well. The first weather day each semester need not be made up, but additional days will need to be rescheduled-with the exception of those falling in the last week of semester classes. If the outlying campuses close due to weather, it will be the student's own decision to attend clinical and the time must be made up similar to sick days. A decision to close school for the day will be made by 6 am and will be recorded on the NTC main number (715) 675-3331 and at www.ntc.edu. Changes later in the day will be made on the outgoing message. The local TV and radio stations are given these school closings as well. Due to the vast area of student traveling and varied weather conditions, each student must be responsible for determining their own safety for travel. If unable to attend, please contact clinical site and faculty to schedule make-up assignments.

Transportation and Parking

Transportation to and from Northcentral Technical College and to the various clinical facilities is the responsibility of the student. Parking stickers for clinical sites are available from Human Resources or security at each site. Students shall follow clinical site parking guidelines.

Discrimination and Harassment Complaints

Because discrimination and harassment, a form of discrimination, are illegal practices, and because these actions can cause serious harm to the productivity, efficiency, and stability of all activities taking place at, or sponsored by, Northcentral Technical College, the District will take specific steps to investigate and eliminate discrimination and harassment. Complaints may be reported either formally or informally.

Discrimination shall mean any difference in treatment in any service, program, course, or facility of the Northcentral Technical College District because of the person's political affiliation, age, race, creed, religion, color, handicap (disability), marital status, parental status, sex, national origin, ancestry, sexual orientation, pregnancy, arrest record, conviction record, services in the armed forces, genetic testing, or use or non-use of lawful products off the District premises during non-working or non-class hours.

Students should go http://www.ntc.edu/current-students/guidelines-procedures to read the full policy and reporting steps.

Title IX: Pregnant and Parenting Students

Under Title IX, it is illegal for colleges to exclude a pregnant student from participating in any part of an educational program. Northcentral Technical College (NTC) is committed to the fundamental academic principles of equity by providing all students with equitable access to the college's programs, services, events, and staff development activities. NTC will achieve this goal by endorsing a guideline for pregnant and parenting students. This guideline supports students that may have restrictions/limitations due to a pregnancy or birth of a child.

As soon as a student is aware of limitations/restrictions that may require absences or accommodations due to pregnancy or the birth of a child, a student is encouraged to start the process of applying for Title IX: Pregnant and Parenting Students by accessing NTC website, review complete policy and following the steps: https://www.ntc.edu/policies/title-ix/pregnant-and-parenting-students For more information regarding the accommodation process for Title IX Pregnant and Parenting Students, please contact Disability Services at DS@ntc.edu or 715.803.1469.

Drug and Alcohol-Free Workplace Policies for Clinical Sites

Most clinical sites have strict drug and alcohol policies for employees and students. All alcohol or drugs that could impair student function within the health care setting including prescription, non-prescription, legal and illegal drugs are prohibited. Clinical sites have the right to request that a student undergo drug testing. Students refusing to voluntarily submit to test may be asked to leave the clinical site. Any level of drug or alcohol in the tested sample is sufficient to have the student temporarily or permanently

removed from clinical classes. Please refer to specific clinical site policies for more detailed information. See Behavioral Dismissals in the Radiography Handbook. Counseling resources include:

North Central Health Care Crisis Hotline

715.845.4326 or 800.799.0122

National Institution on Drug Abuse

Mon - Fri, 8:30 a.m. - 4:30 p.m.

800.662.HELP

National Alcohol & Drug Abuse Hotline

800.234.0420

Cocaine Helpline

800.COCAINE

Reach-Out Hotline (Alcohol, drug-crisis, intervention, mental health referral)

800.522.9054

Student Complaints

A complaint is an expression of dissatisfaction about something or someone that is the cause or subject of protest.

Informal Complaint – Students are encouraged to talk informally to the program faculty for any complaint. Students should follow the chain of command and first bring concerns to the instructor teaching the course with the intent to resolve the complaint at this level. Initially this may be an informal verbal conversation. If the complaint is not satisfactorily resolved with an informal conversation, the student should follow the formal complaint process.

Formal Complaint - A formal complaint should be submitted in writing utilizing NTC e-mail. NTC e-mail is utilized as the official method of correspondence. The formal complaint should be directed to the Radiography Program Director with the subject heading "Formal Complaint". This formal complaint e-mail should include a written narrative of concern, date of conversation with faculty member and outcomes to the program director. Within seven days, the program director will contact the student to schedule a meeting to review complaint and reach agreeable resolution. If there is no resolution at this point, the Associate Dean of Health or the Dean of Health may be contacted by either program director or student, to assist in the resolution of the complaint. The program director will forward initial documentation from the student and additional documentation from program director/student meeting to NTC Health leadership. The Dean of Health or Associate Dean of Health will respond to the student within seven days to schedule a review. Within fourteen days following the review, the student can expect final resolution from Health Leadership via NTC e-mail.

Should the complaint involve disciplinary action, or NTC Student Code of Conduct violations the student may follow NTC Due Process Procedures. NTC Student Code of Conduct available at www.ntc.edu

Student Health and Safety Policies

NTC Health Program Requirements

The list below compiles the necessary documents that are required for students in health programs at NTC. These documents are required by the clinical sites and need to be current and in your file with ViewPoint. All requirements must be successfully completed 4-6 weeks prior to the first clinical assignment. Clinical affiliates can deny students access to clinical classes if documentation is not completed. Students would not be eligible to take the clinical class and progress in the program.

Students will provide:

Name, Program, NTC Student ID, Date of Birth, Phone and NTC Email Address and the contents of the table below.

MMR (Rubeola/Red Measles; Mumps; Rubella/German Measles)

You need either immunization history of 2 doses of immunizations after 1 year of age at least one month apart <u>or</u> a lab titer (lab test) showing "immunity"

Varicella (Chicken Pox)

You need either immunization history of 2 doses of immunizations after 1 year of age at least one month apart <u>or</u> a lab titer (lab test) showing "immunity"

Tuberculosis (TB) Skin Test (Must be current within the past 12 months and must be updated annually without a lapse in time)

Documentation of current TB skin test with 2 consecutive dates. This can be completed by:

- Copies of 2 consecutive years of TB tests
- If you have never had a TB test or it is expired you will need to complete a 2-step test at this time
- If you had a positive TB test, a chest x-ray is required- or Quantiferon Gold blood TB test

Hepatitis B Vaccination Series (this is a series of 3 vaccines and is optional)

Students need to complete the Hepatitis Declination form if they choose not to get the vaccines.

If students receive the vaccines dates should be provided. When completed a titer should be obtained indicated "immune' or "reactive".

If students complete the series but do not obtain the titer the Declination form must still be signed with the item checked "prior vaccines"

Adult Tetanus, Diphtheria and Adult Pertussis Vaccine (T-dap)

One adult T-dap after the age of 11

Seasonal flu vaccine (anyone in clinical settings between October 1st and March 31st)

The flu vaccine needs to be completed prior to your start of clinical if it occurs in the months indicated <u>or</u> an Influenza Declination Form must be completed and then you will need to comply with agency policy related to protective devices while in the clinical setting.

Covid 19 Immunization (s) optional

CPR (Health Care Provider) Completed prior to start of your program and must stay

current through entire program.

Latex Allergy Questionnaire Complete and return to ViewPoint

Functional Ability signature form Review the Functional Ability document regarding

requirements for your program and sign/return the form in

ViewPoint

Background Information Disclosure

(BID) Form

Complete and return. The information provided here will be

used to complete the Wisconsin Caregiver Background

Check.

Student Contact Information Sheet

Complete and return

Verification of Participation in

Orientation

Complete and return

ViewPoint Screening

Student background checks and health records are managed through and outside agency, ViewPoint. www.castlebranch.com This system provides comprehensive background checks and accurate management of health records. ViewPoint provides security of student files, real-time access for clinical sites and lifetime, 24/7 access for the student. This record management tool allows students to upload health records, transcripts, certifications, resumes, cover letters and other documents to manage student background for the duration of their career.

There is a cost of \$68 for this program which each student will be responsible for paying directly to ViewPoint. They have payment plans available. Students will establish their accounts the summer prior to program entry. Required documents are scanned and uploaded to the site.

Students sign a release form giving ViewPoint permission to share the information with NTC and the clinical site. Northcentral Technical College (NTC) School of Health students need to complete the Background Information Disclosure (BID) form, Caregivers Background Check and additional clinical requirements such as CPR and immunization/titers in order to be placed at a clinical site. As part of the placement process NTC may need to send your clinical requirement documentation or information to the clinical site if requested. By uploading the information to Castle Branch or giving it to NTC staff or faculty, you are authorizing that the information provided may be shared with clinical sites as needed. Students not having entrance files completed timely may prohibit entrance to clinical course and subsequent inability to progress in the program.

Wisconsin Caregiver Law - Background Information Disclosure (BID)

Wisconsin Caregivers Law requires criminal background checks on all healthcare workers. These are completed as part of the Certified Background admission package. There are no additional fees for criminal background check. State law DHS 12, prohibits individuals with certain offenses from working as a caregiver. State law requires persons providing hands on care to complete a Background Disclosure Form (F-82064, Chapters 48.685 and 50.065 of Wisconsin State Statues). Failure to provide honest disclosure of past offenses and current charges can result in a \$1000 fine and your denial of access to participation in the clinical portion of the course. Additional information is located at the Wisconsin Department of Health and Family Services web site at http://www.dhfs.state.wi.us/caregiver/index.htm.

If an applicant has ever been convicted of misdemeanor charges, a felony offense or military court martial, it is disclosed with the background check. Background check information is considered public record and will be shared with the clinical sites (Chapter 2.3.0). You may be required to bring in documentation concerning any offense found on your record. The clinical site will decide if any convictions or charges are substantially related to the duties performed by a student caregiver (Chapter 2.1.3) and by law have the right to refuse admittance to their facility. They may request that addition information be provided. Failure to comply honestly and promptly with all the above listed requirements will result in a student being dropped from a course. Radiography faculty will work to place student in one additional clinical site, but the final decision lies with the clinical agencies.

Some offenses make the student bar- able when working in a patient care facility. NTC will take the following steps whenever a student has a background check that indicates a discrepancy:

NTC will make every effort to inform students that have charges on their background check that it may hinder their opportunity to attend clinical sites and/or obtain licensure/credentials in their designated field. NTC will take the following steps to inform students about the background check policy:

- 1. The Learning Coordinator presents information to all students at New Program Orientation on Background Information Disclosures (BID) and Background check requirements for health students.
- 2. Students are provided the BID and sign a Background Check Understanding document prior to clinical placement. The document outlines the procedure of running a background check on the student and that any findings are sent to the clinical site for approval.
- 3. If any charges appear on the background check, the background check is sent to the clinical agency. Students are notified that the clinical agency reads and approves all student background information. NTC is not deciding who attends clinical based on background; that decision is up to the clinical agency as NTC students are guests in their facility and have their own quality oversight agencies to report to.
- 4. If the student is denied based on findings/charges, the agency notifies the Learning Coordinator/Clinical Coordinator who notifies the student. If there is a secondary site to choose from, the Learning Coordinator/Clinical Coordinator will attempt one more site for placement. If the student cannot be placed or there is not a secondary site to meet those competencies, the student will need to either drop the course or receive a "F" grade.
- 5. The learner may elect to meet with NTC College advising specialists for alternate career choice.

Background Information Disclosure forms will be filled out by the students each semester and submitted to Certified Background. Failure to provide honest information on the BID is a felony and can result in denial of clinical experience by the health care agency and/or dismissal from the program. If you have new charges against you during the course of your training, you must fully disclose those within one business day to your instructor ((DHS 12.07, 1). Information will be shared with assigned clinical site. Failure to inform and/or serious charges may result in dismissal from the program.

Radiography students may also see **Certification/Licensure** section of the American Registry of Radiologic Technologists - ARRT website www.arrt.org and complete an "Ethics Review Pre-Application Packet" for precertification by the professional agency prior to program registration. This is strongly recommended as it is possible to complete an educational program and still be barred from the profession due to the ethics standards of the certification body.

The state of Wisconsin requires that Radiographers be licensed. They will complete background checks and may deny a Radiographers License to practice in the state. Additional information can be found at the State of Wisconsin Department of Safety and Professional Services. http://dsps.wi.gov/Home

Infection Control

When illness exists, students are responsible for reporting illness to the clinical instructor or faculty member and use sound judgment when attending clinical assignments. Rashes and infections may need physician evaluation to be allowed in clinical assignments. Communicable diseases must be reported and will be referred to the infection control nurse at each clinical site. The students may be required to take a leave of absence, be reassigned to a non-patient care area, or may be referred to a primary care physician. Examples of communicable disease include but are not limited to influenza, conjunctivitis, Covid and strep throat. Students will need to provide physician approval or follow site policy to return to the clinical class. In Covid cases please refer to the current NTC Covid-19 Guidelines for Students that is located in Canvas.

Universal Body Substance Precautions

Precautions must be followed whenever there is a possibility of exposure to blood/body fluids:

- a. Wash hands before and after patient contact. Wear gloves. Hands and other skin surfaces must be washed thoroughly and immediately if accidentally contaminated with blood or body fluids. Wash hands when gloves have been removed.
- b. Wear gloves for most procedures and always when in contact with blood, body substances, or contaminated surfaces is anticipated.
- c. Generic medical masks may be worn at all times during clinical assignments. Specialized fitted masks may be required for some cases. Students may not participate in cases requiring fitted masks at this time. It is anticipated that students will undergo fit testing and if mask availability will be able to participate in these cases in the future.
- d. Gowns will be worn if it is possible that clothing will be soiled from splattering of blood or body substances.
- e. Masks and protective goggles will be worn to protect eyes and mouth from splattering, aerosolization, or more extensive contact with blood or bloody secretions during certain dental and surgical procedures, wound irrigations, suctioning, intubation, post-mortem examination, and so forth.
- f. Treat all blood and body tissue specimens as bio hazardous.
 - (1) Wear gloves to handle the specimen and place specimen container in a plastic bag for transport to the laboratory.
- g. Follow department protocol to clean spills of body substances from surfaces ASAP.
- h. Use extraordinary caution in handling and disposal of sharps to prevent accidental cuts and punctures. Discard intact into a rigid, burnable container immediately after use. Do not replace needle cover over needle. Be familiar with needleless system practices.
- i. Report all needle stick or puncture accidents, mucosal splashes, or contamination of open wounds with blood or bloody body substances immediately to your department director or supervisor. Employee health will evaluate and take appropriate action on each case. Faculty may fill out a Maxient report form if liability insurance or health costs are incurred.

Health Division Latex Allergy/Sensitivity Policy Policy Statement

Latex products are common in the medical environment. Allergic responses to latex can range from irritation and allergic contact dermatitis to the possibility of life-threatening anaphylactic shock. Guidelines have been established at Northcentral Technical College to provide information to potential allied health applicants and staff who are sensitive to latex.

Latex free environments are seldom available in either clinical or academic settings. Therefore, an individual with a latex allergy/sensitivity wearing alternative vinyl or nitrile gloves is still exposed to latex residue of others working in the area or to latex present in the equipment, models and mannequins. Although latex gloves are the most prominent source of latex allergen in the healthcare setting, many other products contain latex including, but not limited to:

- Medical items: ace bandages, Band-Aids, blood pressure equipment and stethoscopes, pads on crutches, catheters, tourniquets, teeth protectors, wheelchair cushions and tires, IV equipment, and multiple types of tubing
- Non-medical items: computer mouse pads; erasers; button pads on phones; calculators and remote controls; eyepieces on cameras, binoculars and microscopes; chewing gum; lottery tickets; disposable diapers; rubber bands
- Standard for Surveillance/Care
 - a. Any student who has or develops symptoms consistent with latex allergy/sensitivity is advised to consult a qualified allergist for evaluation prior to enrollment in the programs of Nursing or Allied Health and Patient Simulation when possible. All such evaluations are at the student's expense. If it is determined that a student suffers from a latex sensitivity/allergy and the student desires an academic adjustment, including auxiliary aids or

- service, or reasonable accommodation due to this condition, the student must contact the College's Office of Disability Services.
- b. As with all matters related to one's health, the utmost precautions should be taken by the student to reduce the risk of exposure and allergic reactions. This may include the carrying of an epi-pen by the individual or other precautions as advised by the student's health care provider. It is the responsibility of the student with a latex sensitivity to understand and acknowledge the risks association with continued exposure to latex during a clinical education and healthcare career, even when reasonable accommodations are made and to regularly consult with his/her health care provider.

Standard for Minimizing Risk

- a. In an effort to minimize the presence of latex in the College's facilities, Northcentral Technical College will provide latex-free and powder-free gloves in all College lab facilities. Should a clinical agency site NOT provide latex-free gloves, the College will provide latex-free gloves for clinical use. Additionally, the College is taking the following steps to minimize latex in its facilities: 1) replacement of all gloves in use by faculty and students with nitrile or vinyl gloves; 2) maintaining an inventory of all products/equipment and supplies in the programs that contain or could contain latex; and 3) future purchasing of latex-safe supplies and equipment whenever possible.
- Standard Latex Allergy documentation
 - a. Students of all Health Programs, except Nursing Assistant, will be required to complete a Latex Allergy questionnaire and signature form on Certified Background as a part of the health requirements.

Note: As with all students in Health Division programs, a student with a latex sensitivity or allergy is required to satisfactorily complete all requirements and technical standards of the program to which they have been accepted.

Amended: July 2014 – Comprehensive review, revisions made. Improved clarity of policy by adjustments to minimization of risk language and responsibilities of the college and student.

Effective: August 2014

Student Liability Insurance

Students registered and participating in a curriculum practicum at the clinical site are covered by NTC's professional liability insurance policy as identified in affiliate agreements with each clinical site. If there is an incident requiring a claim submission, faculty will assist students with the help of student life.

Radiation Safety Monitoring

Students are required to wear the radiation monitoring badge at all times during their clinical assignment or when required for lab procedures in the NTC radiography suite. Dosimeters are ordered through an outside company. Landauer www.landauer.com. Based on federal and state guidelines, radiation badge monitoring will occur throughout your career as a radiographer.

Dosimeter companies require your name, ID number (NTC student ID is used), birthdate and gender. NTC will share that data with Landauer and Aspirus Wausau Hospital Physicists to assure your Radiation Safety. Landauer Data Protection Statement is available for your review in the clinical class Canvas site. Dosimeter cost is not incurred by the student, but by our cooperative clinical partner Aspirus Wausau Hospital. The Radiation Physicist of Aspirus Hospital will also confer with program faculty when monitoring badge reports.

Dosimeters are considered part of the proper complete uniform. They should be worn in the area of the collar. When a lead apron is worn, the badge should be placed on the outside of the apron. Students who do not have their radiation monitor available for clinical class will be asked to leave clinical and missed clinical assignments will be re-assigned. Lost badges are reported immediately to program faculty for replacement.

Lead aprons, thyroid collars and gloves are provided by the hospital and in lab and shall be worn whenever the student is in an examination when exposure may occur. Students may not hold image receptors.

Monitors are changed quarterly or four times a year. Faculty will bring the new replacement monitors to class at NTC, students should have their monitor available to change.

Students are expected to check their radiation exposure by signing in online. Students verify they have checked online records by recording in their case record books.

Students may NOT perform radiographic procedures on known pregnant patients, regardless of circumstances. They may assist the radiographer only.

Students cannot hold patients or image receptors during procedures when other immobilization methods are the appropriate standard of care.

Students are expected to utilize personal shielding during all fluoroscopy and mobile exams.

To Review Your Occupational Radiation Exposure Records Online:

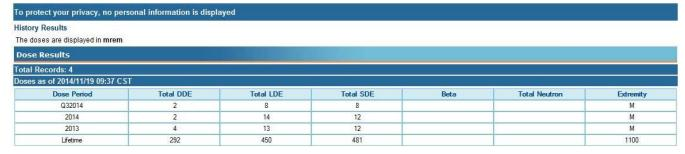
- 1. Have your current radiation monitor available.
- 2. Logon on to https://www.myLDR.com

a. Username: Aspirusb. Password: Aspirus

Username:	
Password:	
	Login

3. Enter the account number and serial number of your current radiation monitor to view your Individual Dose Report. Note: There are links to a short video demonstration and a glossary of the terms used in the report at the top of the page.





Detailed reports are available for your online review for approximately 2 years. The lifetime dose report includes all exposures recorded in this account from the first wear date.

No personal data (name, ID) is included in the online Individual Dose Report.

If you have questions about the Individual Dose Report, or would like to discuss your occupational exposure record, please contact the Radiation Safety Officer, Amber Schuck

Radiation Doses Exceeding Normal Ranges

Investigation Level 1

Any student receiving a badge reading of 125 mRem per quarter to the whole body will be reviewed by the Radiography Program Faculty and may be discussed with the Radiation Physicist at Aspirus Hospital. If the student normally is exposed wearing a lead apron, the effective dose is calculated using the collar badge reading X 0.3. Students and faculty may review safety practices to minimize exposures.

Investigation Level 2

Any student receiving a badge reading of 375 mRem or greater per quarter to the whole body (Effective dose calculated using collar reading x .3) will be reviewed by the Radiography Program Faculty and addressed with the Radiation Physicist at Aspirus Hospital. The student and faculty will work together to document all clinical activities that he/she was involved in for that period. Student and faculty will be required to meet to outline a plan and behaviors that will minimize exposures. A summative and required action report will be given to the student, radiography program director and the clinical site to which the student is assigned. The student will receive continued monitoring to determine if action plan is being successful.

Pregnancy and Radiation Protection

It is the student's right to disclose medical conditions including pregnancy. Pregnant students who are working in or frequenting any restricted areas have three options. They may voluntarily elect:

- 1. Not to disclose the pregnancy to Radiography Program Faculty
- 2. Submit written disclosure of pregnancy with estimated month and year of conception to Radiography Program Faculty
- 3. Submit written withdrawal (undeclare the pregnancy) to Radiography Program Faculty

All actions must be in writing. In the absence of a voluntary, written disclosure, a student cannot be considered pregnant. To declare a pregnancy, the student must submit a written letter of notification to Radiography Program Faculty. A sample form is available at the end of the policy. The following will apply:

- 1. A radiation dosimeter (fetal badge) will be provided in accordance with WI DHS regulations.
- 2. The fetal badge is to be worn at the waist under any protective apron for the duration of the pregnancy.
- 3. The fetal badge will be exchanged monthly for the duration of the pregnancy. There will be no change to other badges which may have been previously issued.
- 4. The student must read Wisconsin Department of Health Services handout titled: *Radiation Exposure to Pregnant Employees*.
 - a. If the pregnancy is terminated without carrying to term, written notification should be given to the Radiography Program Faculty.
 - b. The student may choose to retract the pregnancy declaration at any time. The retraction must be in writing and must be submitted to Radiography Program Faculty.
 - c. The lower dose limits for the embryo/fetus remain in effect until the written withdrawal is received. If the declaration is not withdrawn, the written declaration shall be considered expired one year after submission.

Once faculty has been informed, they will instruct the student in the biological risks associated with exposure to radiation, including procedures to minimize exposure. Aspirus Hospital physicist will be available in assigning dose estimation for her embryo/fetus if needed. See Wisconsin Department of Health Services handout: *Radiation Exposure to Pregnant Employees* page 60 or https://www.dhs.wisconsin.gov/publications/p4/p45024.pdf

The Radiography Program maintains a record of the in-service given to the pregnant student and the student has on-line access to quarterly and accumulative radiation reports from radiation monitors worn by the student. Based on past experience, no restricted areas in the hospitals have been identified which would be considered likely to result in a dose to the fetus exceeding 500 mrem. The Aspirus Hospital Physicist may make recommendations to the student and instructor regarding clinical education assignments to further reduce the dose.

Upon request, the Program Director and Clinical Instructor may work with the student, taking into consideration her physician's advice, to develop a plan that meets her needs for program completion. The student may elect to:

- 1. Continue in the program without modification
- 2. Continue in the program with modification based on pre-co requisites of courses
- 3. To withdraw and return the subsequent year during the same semester.

Some plans for program completion may lengthen the program beyond two-years.

Student Name:
I am declaring that I am pregnant.
I believe I became pregnant in
(only the month and year need to be provided.)
I understand that my occupational radiation dose during my entire pregnancy will not be allowed to exceed 0.5 rem (unless that dose has already been exceeded between the time of conception and submitting this letter.) I also understand that meeting the lower dose limit may require a change clinical assignments.

It is required that you:

(Student signature)

Declaration of Pregnancy

- 1. Read Wisconsin Department of Health Services handout: *Radiation Exposure to Pregnant Employees*https://www.dhs.wisconsin.gov/publications/p4/p45024.pdf
- 2. Review your radiation exposure records with the Radiation Safety Officer and discuss any questions you may have regarding radiation exposure during pregnancy

(Date)

- 3. Wear a fetal radiation dosimetry badge as instructed if one has been assigned to you.
- 4. Realize accuracy of radiation dose estimates is dependent on the prompt receipt of the individual's monitors for processing. Therefore, all badges should be returned immediately upon receipt of the new badges. Badge readings for this individual will be reviewed by faculty.

Regulatory Limits

The Wisconsin Department of Health Services (WI DHS) requires that the dose equivalent to an embryo or fetus during the entire pregnancy, due to occupational exposure of a declared pregnant woman, does not exceed 5 mSv (500 mrem) [DHS 157.23(8)].

In addition, WI DHS requires that efforts be made to avoid substantial variation above a uniform monthly exposure rate so as to satisfy this limit. To that end, the recommendation of the National Council on Radiation Protection and Measurements (NCRP) to limit the monthly exposure to no more than 0.5 mSv (50 mrem) will be followed.

Record of Attendance

Radiation Risks during Pregnancy Consultation

Participant ID	Date of Counseling Session	Fetal Badge Ordered On	Fetal Badge Terminated O

(Student)		(Date)
(RSO/PD Signature)			Date)
adge Readings			
	Dates	Collar	Body

Radiation Exposure to Pregnant Employees

Know your options for radiation dose limits to your embryo or fetus during pregnancy.





Radiation exposure is assumed to carry some risk

Exposure to ionizing radiation may contribute to adverse health effects, and the potential for adverse effects increases as radiation dose increases. At the 5000 millirem occupational dose limit for adults, the risk is believed to be very low.

Learn more about prenatal radiation exposure: www.nrc.gov, search 'prenatal'

Rapidly dividing embryonic or fetal cells are more sensitive to the effects of radiation exposure. The 500 millirem dose limit to the embryo or fetus of a declared pregnant worker provides an additional margin of protection.



Declaring your pregnancy

Declaring your pregnancy to your employer is completely voluntary.

- If you choose to declare your pregnancy, a lower radiation dose limit will apply to your embryo or fetus.
- You do not have to provide medical proof of pregnancy.
- If you choose not to declare your pregnancy, you and your embryo or fetus will continue to be subject to the same radiation dose limits that apply to other occupational workers.

Want to declare your pregnancy?

- In writing, provide to your employer your name, estimated month and year of conception, and the date of declaration.
- You may revoke your pregnancy declaration at any time, even if you are still pregnant.

The lower dose limit remains in effect until you withdraw your declaration in writing. If you
do not withdraw your declaration, the declaration will expire after one year.



Regulatory information

If you are likely to receive a radiation dose exceeding 100 millirem per year, your employer should provide the information in this fact sheet to you. In addition, your employer should tell you how a pregnant woman's work responsibilities may change as a result of declaring a pregnancy.



RADIATION PROTECTION SECTION

Wisconsin Department of Health Services | Division of Public Health 608-267-4797 | dhs.wisconsin.gov/radiation

P-45024 (01/2019)

Guideline for Title IX: Pregnant and Parenting Students

Under Title IX, it is illegal for colleges to exclude a pregnant student from participating in any part of an educational program. Northcentral Technical College (NTC) is committed to the fundamental academic principles of equity by providing all students with equitable access to the college's programs, services, events, and staff development activities. NTC will achieve this goal by endorsing a guideline for pregnant and parenting students. This guideline supports students that may have restrictions/limitations due to a pregnancy or birth of a child.

Responsibilities of NTC Student:

- As soon as a student is aware of limitations/restrictions that may require absences or accommodations due to pregnancy or
 the birth of a child, a student is encouraged to start the process of applying for Title IX: Pregnant and Parenting Students by
 following the steps outlined below:
 - The student must submit an Accommodation Card Request Form to NTC Disability Services in order to request pregnancy/maternity leave accommodations (www.ntc.edu/disability-services). It is recommended that the student apply as soon as she knows she is pregnant.
 - o Students must have a doctor complete the medical form and submit to NTC Disability Services.
 - o If the student has specific limitations/restrictions due to a pregnancy or birth of a child then the student will meet with Director of Disability Services to determine reasonable accommodations.
 - The student should discuss the accommodation plan with instructors to develop a plan to complete the course work. If it is determined that as part of the plan that an incomplete will be issued, the student and instructor will complete the incomplete paperwork. A copy of the plan for completion will be provided to the Director of Disability Services.

For more information regarding the accommodation process for Title IX Pregnant and Parenting Students, please contact Disability Services at DS@ntc.edu or 715-803-1469.

Mandatory Student Accident Insurance (Pan American Life Insurance Group)

This insurance plan will cover students when an accident occurs on campus, attending a practicum program or other recognized student group approved by the College or during travel to and from a program. The plan offers comprehensive benefits including hospital room and board, inpatient and outpatient surgical procedures, labs and x-rays, physician office visits, ambulance, durable medical equipment, emergency care and prescription drugs. There are no deductibles and the maximum benefit allowed for each accident is \$50,000. This coverage per student per semester is \$7.50.

Please see https://studentlife.ntc.edu/health-services/ for more information. Students can opt out of the Mandatory Accident Insurance program if they can provide proof of similar accident insurance coverage. For more information, please contact Shawn Sullivan@ntc.edu or 715.803.1267.

Aspirus Wausau Family Medicine Clinic

The following services will be provided to NTC students at no cost to the student, with a valid current student ID:

- Rubella Titer
- Mumps Titer
- Rubella Titer (measles)
- Varicella Titer (chickenpox)
- TB skin tests (administration and read)*
- Administered by appointment only: Reads will be scheduled appointments
- Physical exam per school form/parameters

The above services are available by appointment only, between 9:00 a.m. and 4:00 p.m., Monday through Friday, only at Aspirus Business Health Clinic Locations. Review the details at https://studentlife.ntc.edu/health-services/ for addresses/phone numbers and pricing.

MAGNETIC RESONANCE (MR) ENVIRONMENT SCREENING FORM FOR INDIVIDUALS*



The MR system has a very strong magnetic field that may be hazardous to individuals entering the MR environment or MR system room if they have certain metallic, electronic, magnetic, or mechanical implants, devices, or objects. Therefore, <u>all</u> individuals are required to fill out this form BEFORE entering the MR environment or MR system room. Be advised, the MR system magnet is ALWAYS on.

*NOTE: If you are a patient preparing to undergo an MR examination, you are required to fill out a different form,

Date//Name	Last Name	First Name	Middle Initial	Age
Address		Tel	ephone (home) ()
City			ephone (work) (
State Zip Coo	de			
Have you had prior surgery or an operation				□No□Ye
If yes, please indicate date and type of su 2. Have you had an injury to the eye involving				□ No □ Ye
If yes, please describe:3. Have you ever been injured by a metallic of	object or foreign bo	dy (e.g., BB, bullet,	shrapnel, etc.)?	□ No □ Ye
If yes, please describe:				□ No □ Ye
4. Are you pregnant or suspect that you are pr	regnant?			14011
Please indicate if you have any of the follow ☐ Yes ☐ No Aneurysm clip(s)	ving:	↑ IMPO	ORTANT INST	RUCTIONS
□ Yes □ No Cardiac pacemaker □ Yes □ No Implanted cardioverter defibence in the part of the part	ant or device ed hearing aid ice plant reign body	environment or aids, beeper, cel barrettes, jewel watch, safety pin cards, bank card pocket knife, na tools. Loose met in the MR system	allic objects before of MR system room in phone, keys, eyeglery (including body pas, paperclips, monds, magnetic strip coil clipper, steel-toed allic objects are espended on MR en	ncluding hearing asses, hair pins, piercing jewelry), ey clip, credit ards, coins, pens, I boots/shoes, and pecially prohibited wironment.
☐ Yes ☐ No Hearing aid ☐ Yes ☐ No Other implant ☐ Yes ☐ No Other device		you have any qu the MR system	ne MRI Technologi lestion or concern I room.	BEFORE you enter
I attest that the above information is correct to form and have had the opportunity to ask que	o the best of my knostions regarding the	owledge. I have reac e information on this	and understand the er	ntire contents of this
Signature of Person Completing Form:	Signature		Date	e//
Form Information Reviewed By:	Print name		Signatur	e
☐ MRI Technologist	☐ Radiologist		Other	